THE RECREATION & PARKS SECTOR

GUIDELINE FOR RESTARTING OPERATIONS

COVID-19: Recovery Through Recreation & Parks



RECOVERYTHROUGH RECREATION AND PARKS

BC's recreation and parks sector focusses on two foundations:

- The health and wellbeing of individuals physically, mentally, emotionally, and creatively.
- The health and wellbeing of communities connecting people, including the most isolated, and helping them to feel a part of something bigger than themselves.

Never before has this mandate been more clearly valued and needed, and never before has the sector's role been more important, than it is right now as the world recovers from the devastation of the COVID-19 pandemic.

Operating more than 500 indoor and outdoor facilities in every community in our province, the sector generates over 80 million visits in a typical year; touching more individuals than any other elective public service. BCRPA members report a 60% increase in parks usage during pandemic times, as people reach outdoors for social connections, physical activity, general respite from isolation and the devastating effects of inactivity.

BCRPA's position is that recreation and parks services are essential to active, healthy and connected communities and citizens. They contribute enormously to the resilience of our province during these turbulent times. The ability to get into parks and to engage in recreation and physical activity protects and supports public physical and mental health.

Recognizing that this Guideline is a starting point, BCRPA will continue to provide opportunities across the Province to collaborate through resource and best practices sharing, and by supporting the connection of members.

May 20, 2020

BC Recreation and Parks Association #301 - 470 Granville Street Vancouver, BC V6C 1V5 Tel: 604.629.0965




TABLE OF CONTENTS

1 Introduction
2 Goals of the Guideline
3 Public Health Office Considerations 6
4 Recreation and Parks Risk Review Process
5 Service Area Specific Measures
6 Situations Requiring Non-Common Approaches
7 Public Engagement
8 User Groups and Leaseholders
9 Employee and Volunteer Safety
10 Conclusion
Guideline Development
Appendix 1 – Section 4, Risk Review Process
Appendix 2 – Section 5, Service Area Specific Measures, Planning Template
Appendix 3 – Section 6, Non-Common Approaches
Appendix 4 – Section 8, Exposure Control Planning43
Appendix 5 – Section 9, WorkSafeBC Protocol for Parks
Appendix 6 – Section 9, Returning to Safe Operation Due Diligence Template

1 INTRODUCTION

The provincial government has tasked the British Columbia Recreation and Parks Association (BCRPA) to develop a set of guidelines for how the public recreation and parks sector ("the sector") can operate safely during the pandemic. In response, we assembled sector leaders across BC to plan a safe and coordinated restart of recreation services province-wide.

The Recreation and Parks Sector Guideline for Restarting Operations (The Guideline) provides a framework for local and regional governments ("local governments") to apply to the provision of recreation and parks services in the pandemic, and is to be used to develop policies, plans and procedures specific to each organization. Each local and regional government has its own balance of risk, resources, capacity, and public demand to weigh in deciding about their timeline and process for re-opening facilities and offering services.

The impacts of COVID-19 have resulted in a variety of closures done through an abundance of caution in response to the Provincial Health Office (PHO) requirement of physical distancing. Municipal and regional parks did not completely close; all public indoor recreation facilities closed mid-March; most outdoor recreation amenities closed but are now reopening for casual use where physical distancing and other PHO recommendations can be maintained.

The closures were immediate, and restarting is complex and must be done carefully. This Guideline offers considerations for agencies as they make decisions about restarting and operating recreation safely.



The Canadian Parks and Recreation Association defines recreation as "the experience that results from freely chosen participation in physical, social, intellectual, creative and spiritual pursuits that enhance individual and community wellbeing." Physical activities include individual, group, and team endeavours undertaken that contribute to our physical and mental health.

2 **GOALS**

OF THE GUIDELINE

- To provide information, tools, and strategies for local government decision-making regarding safe operations that will limit transmission of COVID-19 within the recreation and parks sector.
- To communicate a common approach that can be applied for the sector in Phases 1 through 3 of BC's Restart Plan, and that reflects a collaborative effort among the sector's key partners and agencies.
- To provide strategies for service areas which are flexible and adaptable to the varied needs of local governments, and a continuum of steps for communities to follow in restarting recreation and parks services (both the expansion and possibly retraction, depending upon the progress of the pandemic).
- To align the above goals with broader PHO guidelines and directives.



3 **PUBLIC HEALTH OFFICE** CONSIDERATIONS

BCRPA has kept informed of the Public Health Officer (PHO) orders, notices and guidance. The sector is aware of the guiding principles to reduce the transmission of COVID-19, and representatives of the sector meet weekly to discuss the impacts, challenges, and solutions for safely running our services in a pandemic. Our deliberations have been informed by our national organization, the Canadian Parks and Recreation Association, and the provincial recreation associations in its federation. We have also been in discussion with our stakeholder provincial agencies associated with recreation and parks.

BCRPA and its members recognize that the responsibility of the PHO is to monitor the health of the population across the province, while working with the Centre for Disease Control and Prevention, and BC's Medical Health Officers. As such, during the COVID-19 pandemic, the PHO has established eight principles for preventing the transmission of the disease:

The Province reinforced these principles it its BC's Restart Plan, May 6, with this chart:

Five Principles For Every Situation

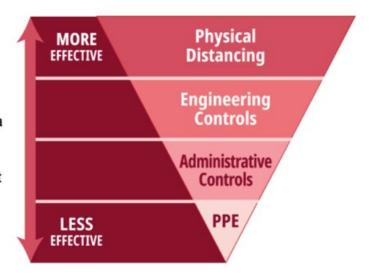
Personal	Stay Home if You	Environmental	Safe Social	Physical
Hygiene:	Are Sick:	Hygiene:	Interactions:	Modifications:
 Frequent handwashing Cough into your sleeve Wear a non- medical mask No handshaking 	 Routine daily screening Anyone with any symptoms must stay away from others Returning travellers must self-isolate 	 More frequent cleaning Enhance surface sanitation in high touch areas Touch-less technology 	 Meet with small numbers of people Maintain distance between you and people Size of room: the bigger the better Outdoor over indoor 	 Spacing within rooms or in transit Room design Plexiglass barriers Movement of people within spaces

The Restart Plan also includes the hierarchy of controls for COVID-19 which are fundamental to the information the recreation sector needs to restart operations.

Hierarchy of Controls For COVID-19

The hierarchy of controls is a framework for reducing transmission hazards. The most effective controls are at the top of the pyramid.

Source: Koehler, K, Rule A. Can a mask protect me? Putting homemade masks in the hierarchy of controls. [Internet] 2020 April 2. Johns Hopkins Education and Research Center for Occupational Safety and Health.



This Recreation and Parks Sector Guideline for Restarting Operations provides recommendations for the recreation sector to comply with these principles, and as directed by the Province, focuses on three main considerations for both patrons and employees:

- 1. processes to restart safely;
- 2. measures to keep people safe to avoid further outbreaks;
- 3. a plan in the event that a case or an outbreak should occur.

To address these three considerations, this Guideline will provide strategies for **physical distancing controls**, hand hygiene provisions, and touch point sanitization.

4 **RECREATION AND PARKS**RISK REVIEW PROCESS

The risk review process related to COVID-19 for operations of public recreation is represented in this diagram. The decision by local governments to restart, or delay restart of services due to COVID-19 factors, will be based on these risk review principles.

Each of the five areas in this diagram are detailed in <u>Appendix 1, Recreation and Parks Risk</u> Review Process.



PROGRESSION PLANNING GUIDELINES

The planning framework below is a layered plan that broadly outlines progressive steps forward. The first layer is phases of BC's "Next Steps" Plan; the second layer is a recreation level system designed to enable fluid movement from one level to another. Refer to <u>Appendix 1</u>, <u>Recreation and Parks Risk Review Process</u> for detailed descriptions.

This Guideline recognizes that it is up to each local government to decide how to provide its services and operations as it scales from level to level. The pace of the transition from level one to level four over time will be unique for each local government. Conditions may arise that require movement forward and back between levels as recreation expands and contracts in response to the many complex conditions in the pandemic period.

PROGRESSIVE PLANNING FRAMEWORK

Province of BC "Next Steps" PHASES

PHASE 1

Essential services and some businesses

PHASE 2

Restoration of some services, under enhanced protocols

PHASE 3

Further restoration of services, under enhanced protocols

PHASE 4

Large gatherings, conditional on vaccination or treatment

STRICTEST CONTROLS

RESTORATION PROGESSION

"NEW" NORMAL

RECREATION LEVELS of increased restarting of operations

LEVEL 1

Limited # of outdoor facilities are open for casual use (e.g. sport fields, racquet courts, washrooms)

Indoor facilities closed

Programming is all online

LEVEL 2

Expanded # of outdoor facilities are open for modified casual use (e.g. more washrooms, sport courts, table sports, some playgrounds)

Limited access to indoor facilities where physical distancing can be achieved

Programming is limited outdoor, continues online

LEVEL 3

Progressive expansion from some to all outdoor facilities open for modified casual use (e.g. sport groups begin to use amenities)

Progressive expansion from some to all indoor spaces open with measures to ensure physical distancing

Programming is expanded outdoor, is expanded indoor from limited to extensive, continues online

LEVEL 4

All outdoor facilities open for "New Normal" use

All indoor facilities open for "New Normal" use

Full programming in "new normal" phase, continues online

5 **SERVICE AREA** SPECIFIC MEASURES

Recreation services are provided through indoor and outdoor recreation facilities and amenities. Identifying commonalties allows organizations to ensure the safety of spaces and activities as a 'new normal' is created.

The intent is to provide guidelines for these commonalities, not to be fully prescriptive, as each local government is different and has its own unique considerations. Appendix 2, Service Area Specific Measures is a planning template that outlines the commonalities around measures to keep people safe and to avoid further outbreaks with a focus on identifying mitigation procedures.

Considerations for commonalities can be evaluated based on the Province's Five Principles concept (referred in section 3, above).

Each local government will create a plan to reopen facilities, parks and programs based upon this guideline. The following commonalities should be considered for recreation service areas when determining the process to restart an activity, program, or green space safely:

- Creating physical distancing two metres
- Determining maximum capacity based on five metre radius distancing calculations & unencumbered floor space
- Providing engineered and administrative controls
- Providing non-medical PPE for staff to be used as established in facility policies
- Providing staff training for COVID-19 protocols, measures, and prevention policies
- Ensuring enhanced cleaning and disinfecting
- Creating and following a schedule for enhanced cleaning
- Providing the ability for frequent handwashing or sanitizing
- Ensuring clear and consistent signage/messaging for the public and staff regarding facility and amenity COVID-19 transmission mitigation policies and procedures (date, logo, physical distancing and hand hygiene expectations, special instructions, etc.)
- Providing self-isolation containment area for staff and patrons showing symptoms of illness while waiting for transportation to a medical centre or home
- Following and ensuring Provincial and Local Health Authority practices are being met
- Insuring user groups have a COVID-19 safe practices plan (ex: Provincial Sports Organization/Local Sports Organization)
- Ensuring that the facility's local government policies are being followed

All these common factors can be applied to assessing activities or space in terms of:

- 1. How each commonality is to be factored into the planning and delivery;
- 2. Consideration of patrons' needs, safety, responsibilities;
- 3. Consideration of staff needs, safety, responsibilities, and;
- 4. The mitigations to be in put into place.

Common service areas include:

OUTDOOR

- · Parks and open green spaces
- Trails
- Park amenities including: skateboard parks, bike parks, off leash dog park
- Playgrounds and outdoor gym equipment
- Sports courts (e.g. basketball, racket)
- Sports fields
- Track facilities
- · Swimming pools, spray parks, beaches, and waterfronts
- · Picnic tables and shelters
- Washrooms
- Golf/disc golf
- Camp-grounds
- Picnic shelters
- Boat Launch
- Cemeteries

INDOOR

- Community Centres (includes amenities activity areas such as fitness, gym, gymnasium, common areas, etc.)
- Swimming Pools
- Ice Arenas



6 **SITUATIONS REQUIRING**NON-COMMON APPROACHES

While there is significant commonality among local and regional governments that provide recreation and parks programs there are also significant differences. Before re-opening any program or facility consider carefully all of the commonalities and then consider all those elements that make your services unique. Also consider how you will manage those unique situations as they arise.

Refer to <u>Appendix 3 Non-Common Approaches</u> for a list of items that may not have been considered by your staff or user groups.



7 **PUBLIC ENGAGEMENT**

Community engagement builds community confidence and is imperative to ensure the public is informed of their local government's plans and actions. Keeping the public informed about what their local government is doing to help keep them safe and active, as well as what is expected of them, will reinforce their trust, reduce the spread of misinformation and lack of compliance, and will alleviate general anxiety and confusion.

Communication should be transparent about the factors used in decision-making, and when and where possible, the decision-making process itself, and the stakeholders involved. Local governments should acknowledge where uncertainty exists and provide information about what measures are being taken to reduce that uncertainty.

Each municipality and regional district will utilize their communication resources and platforms to ensure accurate, consistent and timely information is distributed and made available and that feedback and input can be received.

Content of messages should focus on changes in service delivery. Questions beyond the scope of the local government should be referred to federal, provincial, and local health authorities, unless they have been instructed, or received permission, to provide information on their behalf.

Each service area will have its own set of guidelines with respect to usage and conduct. These will need to be part of user and leasehold agreements, reflected in signage posted in and around use areas, noted on websites, etc,.

Provide staff and the public with reliable and up-to-date information from the BC Provincial Government through the BCCDC, and the Canada Federal Government through the Public Health Agency.

Information about COVID-19 is evolving, but what we know from the PHO, is that droplet transmission is much more likely when in close contact in an indoor setting. Transmission is less likely in an outdoor setting where there is more space for people to keep physically distanced.

COVID-19 can also be transmitted through droplets in the environment if someone touches a contaminated area then touches their face or eyes without first cleaning their hands. This speaks to the importance of regularly cleaning one's hands and also the cleaning of high touch areas in the environment.

However, whether indoors or outdoors, physical distancing and avoidance of high-touch surfaces will reduce the risk of transmission.

BCRPA will continue to keep the sector informed and its members connected through the sharing of best practices, restart resources, and member connectedness. bcrpa.bc.ca



STAFF AND PATRONS WITH SYMPTOMS

As per WorkSafeBC, part of the safe return to operations includes the development of a COVID-19 Safety Plan. An element of this plan is to establish policies regarding who can be at the workplace, and how to address illness that arises at the workplace. See section 9 for details.

Encourage staff and volunteers to use the British Columbia COVID-19 Self-Assessment Tool.

8 **USER GROUPS**AND LEASEHOLDERS

Most municipalities lease or rent their facilities to third party user groups such as sport and community organizations. All user groups are required to have a COVID-19 Exposure Control Plan that clearly demonstrates how activities will be provided to align with the directives of the Provincial Health Office, local authorities, and other relevant regulators (ie WorkSafeBC). The purpose of this control plan is to identify the specific control measures that will be taken in order to mitigate the risk of virus transmission, the party responsible for ensuring compliance within the user group, and include but is not limited to, a plan on managing physical distancing, common touch areas, and flow of participants.

Each local sport organization is expected to follow its Provincial Sport Organization's Return to Sport plan approved by its Board of Directors and in reference to the guidelines provided for the sport sector by viaSport. Other user groups are expected to have a similar plan outlining its safe practices to reduce transmission of COVID-19.

In consultation with a local government's insurer (in most cases, this is the Municipal Insurance Association of BC), the recreation facility user group agreement should be amended to include new provisions for COVID-19 transmission mitigation expectations.

A checklist is provided in <u>Appendix 4 Exposure Control Planning</u> intended to offer guidance on requirements and key measures, but may be tailored by a facility owner based on their local context. The checklist was designed for considerations regarding user groups, but is equally applicable to local government considerations for programs and services.



LOCAL GOVERNMENT LIABILITY

At the time of publishing this Guideline, there is no contagion insurance coverage being offered by insurers. Furthermore, most insurance policies will not cover any claims relating to communicable diseases or pandemics, including Directors and Officers Insurance. Many policies will exclude pandemic coverage.

In the case of a claim, the Municipal Insurance Association of BC has noted that while it may be difficult to establish causation for transmission from contaminated surfaces, local governments will certainly be the subject of these claims. Local governments could consider requiring waivers from adults and informed consent from parents or guardians of children and youth as a means of limiting their liability, but these strategies may not adequately protect local governments. In order to enable local governments to continue to provide valuable services for their communities, the immunity from transmission claims granted to essential service providers, including local governments, in Ministerial order No. M094 under the Emergency Programs Act should be extended until the pandemic is declared over.

9 EMPLOYEE & VOLUNTEER SAFETY

All employers in BC have a legal obligation to ensure a healthy and safe workplace. Organizations that rely on volunteers also need to take steps to ensure their safety; the worker safety guidelines also provide support for their safety considerations.

Workers should know and understand their workplace health and safety responsibilities — and those of others. Workers have three key rights:

- the right to know about hazards in the workplace;
- the right to participate in health and safety activities in the workplace; and
- · the right to refuse unsafe work.

A requirement for resuming operations following work interruptions related to COVID-19 is that all employers must develop a COVID-19 Safety Plan. To develop your plan, follow the six-step process outlined by WorkSafeBC in its COVID-19 Safety Plan.

WorkSafeBC has produced documentation outlining how to return to safe operations, including specific guidelines for parks and recreation. These guidelines include:

- Who should come into the workplace
- · Physical distancing and other preventative measures
- Cleaning and hygiene
- · Documentation and training, and
- Worker transportation

Specific to parks and recreation the guidelines address:

- Preparing your workplace,
- Shared workspaces,
- · Public interface.
- · Facility cleaning, and
- Visitor management

The details for each of these guidelines are in <u>Appendix</u> 5 WorkSafeBC Protocols for Parks.





Workers in the workplace may also be affected by the anxiety and uncertainty created by the COVID-19 outbreak. It's important to remember that mental health is just as important as physical health, and that measures need to be taken to support mental well-being. The Returning to Safe Operations document, referenced above, also contains helpful resources that can assist with maintaining mental health in the workplace during this time

The BC Municipal Safety Association (BCMSA) has supported the preparation of this Recreation Sector Guideline for Restarting Operations. BCMSA has developed a template for local governments to use as they prepare site specific plans which is included as a resource template in <u>Appendix 6 Return to Safe Operations Due Diligence Template</u>.

In addition to the training guidelines provided by WorkSafeBC and BCMSA, the Lifesaving Society of BC has also created a <u>Guidelines for Re-opening Pools</u> published May 19, 2020 which establishes protocols and training to support aquatic operations.

10 CONCLUSION

COVID-19 has changed the way British Columbians live and interact with each other and the world. Adjusting to this change, and the heightened need to adhere to health protection measures, requires a carefully considered and detailed approach. This Guideline will help local governments navigate the complexities and nuances of service to and space for their communities in and after the pandemic, maintaining community health and wellbeing as the primary focus.

As a new threat, COVID-19 is still a largely unknown virus and, as such, measures and reactions will continue to be modified as research and our experience with it evolves. For this reason, it is imperative that the Provincial government continue its partnership with the BCRPA to help guide the recreation sector through and past the pandemic, utilizing the BCRPA as the agency capable of facilitating a coordinated and collaborative approach to restoring recreation in our respective communities.

This Guideline is founded upon the understanding that each local government has its own balance of risk, resources, capacity, and public demand to weigh in decisions about re-opening facilities and offering services. As a result, this Guideline is flexible and scalable to allow local governments to use it as necessary.

Although not specifically addressed in the operational sections of this Guideline, it must be stated that reopening and restarting recreation and parks calls for contemplative decision making that elevates the needs and dignity of the most vulnerable community members, as well as the type of access and supports they require to support a healthy lifestyle. We must acknowledge that as a result of this global crisis, our vulnerable communities will evolve to include more people who may not have otherwise been at risk; the numbers of people with mental and physical health issues has the potential to grow dramatically.



As this Guideline is put into practice, it will ensure all British Columbians are transitioned through this pandemic with the necessary care, support and consideration when engaging in recreation.

GUIDELINE DEVELOPMENT

BCRPA would like to acknowledge and thank the following individuals, groups and organizations for their contributions to this document. Contributions have been made through BCRPA's informal regional and province-wide sector senior leaders meetings conducted throughout April and May, co-hosted webinars, and discussions with key stakeholders.

- ▶ BCRPA Recreation and Parks Guideline Task Force
 - Trisha Davison, Trail, President BCRPA
 - Donnie Rosa, Coquitlam, President-Elect BCRPA
 - Abby Fortune, Ucluelet
 - David Geronazzo, Prince Rupert
 - Jim Gabriel, Kelowna
 - Joe Chirico, Central Kootenay Regional District
 - Maureen Sinclair, Mission
 - Steve Kellock, New Westminster
 - Thomas Soulliere, Victoria

Contributors

- BCRPA members, including Brian Johnston (Guideline quality control) and Darryl Condon (HCMA document design)
- Province of BC, Provincial Health Office, Ministry of Tourism, Arts and Culture
- WorkSafeBC
- Recreation Facilities Association of BC
- Lifesaving Society BC & Yukon
- viaSport
- Municipal Insurance Agency of BC
- BC Municipal Safety Association
- SportBC

The knowledge in this Guideline is based on the following reliable sources:

BC Provincial Government

BC's Restart Plan

BC's Key Steps to Safely Operating Your Business or Organization

▶ BC Centre for Disease Control

About COVID-19

CDC Guide for Recreation Facilities

Cleaning Guidelines

CDC COVID-19 Symptom Self-Assessment Tool

Government of Canada COVID-19 Prevention and Risks

COVID-19 Guidance to the Accommodation Sector

COVID-19 Signage and Posters

WorkSafeBC

WorksafeBC COVID-19 Returning to Safe Operations - Parks

WorksafeBC's Municipalities and COVID-19 safety

WorksafeBC's Returning to Safe Operation

Worksafe cleaning

In addition to these authorities, each local government will also be referring to the directives established by their regional health authorities:

Fraser Health

Interior Health

Island Health

Northern Health

Vancouver Coastal Health

Appendix 1 – Section 4, Risk Review Process

Appendix 2 – Section 5, Service Area Specific Measures, Planning Template

Appendix 3 – Section 6, Non-Common Approaches

Appendix 4 – Section 8, Exposure Control Planning

Appendix 5 – Section 9, WorkSafeBC Protocol for Parks

Appendix 6 – Section 9, Returning to Safe Operation Due Diligence Template

APPENDICES

LIST

APPENDIX 1 – Section 4	22
APPENDIX 2 – Section 5	37
APPENDIX 3 – Section 6	39
APPENDIX 4 – Section 8	43
APPENDIX 5 – Section 9	45
APPENDIX 6 – Section 9	50

APPENDIX 1 – SECTION 4 Recreation and Parks Risk Review Process

This Appendix supports Section 4 of the Recreation and Parks Sector Guideline for Restarting Operations.

A - HEALTH & SAFETY

There is a united commitment across the recreation sector to put the health and safety of our communities, our patrons, and our staff as our top priority. Recreation facilities indoors and outdoors provide access to the breadth of activities British Columbians enjoy and which are fundamental to individual and community well-being.

There are various governing agencies that oversee, establish best practices, and regulate the services offered through local governments. These agencies have been taken into consideration in developing this Guidelines, and will continue to be consulted as plans unfold to restart the sector.

Enhanced health & safety measures include:

► Keep People Safe

- o Policies & procedures to ensure staff and patrons who are unwell stay home.
- Public Awareness to provide information that helps educate recreation patrons on provincial health restrictions and recommended safe practices - physical distancing, hand hygiene, respiratory etiquette.
- Adhere to Provincial Health Orders & Guidelines physical distancing and mass social gathering limitations.
- Enhance cleaning & disinfecting protocols as guided by WorkSafeBC and the BC **Centre for Disease Control**
- Physical distancing worksite modifications office workstation spacing, sneeze guards, hand hygiene stations, operating practices, create appropriate safe work practices, etc.
- Adjust service offerings and capacity to allow for physical distancing based on site feasibility.
- Safe return of organized sport partnering with viaSport and SportBC on the sport organizations' return to sport plans for each activity led by a Provincial Sport Organization (PSO), Local Sport Organization (LSO), or league.
- Safe facility operations consulting the Recreation Facilities Association of BC
- Take specific *guidance from local health authorities* as needed.

▶ Institute Risk Mitigation for Facilities

- Undertake facility adjustments, reconfiguration, and/or repurposing to ensure physical distancing.
- Implement changes advised by certifying agencies Lifesaving Society, Technical Safety BC, WorkSafeBC, and Red Cross.
- "Go slow to go fast" methodically restart services at a pace that allows each local government to continuously monitor, evaluate and adjust operations to ensure safe practices.

- Follow the PHO instruction to stay home when sick, and to have a facility policy and process to discourage those who are sick or symptomatic from presenting on-site.
- Develop administrative systems and practices for programs whereby contact tracing would be available should an outbreak occur.
- Consult with the Municipal Insurance Association of BC (MIABC) on best practices for liability in municipal operations.

▶ Actively Communicate

- Participate in BCRPA led provincial, regional, and service specific meetings with recreation practitioners across the province to maintain a coordinated approach to restarting, and to share best practices for problem-solving as the sector progresses through the phases of recovery.
- Provide public education through signage, press releases, and social media that encourages appropriate conduct and emphasizes personal responsibility.
- Proactively communicate with user groups outlining expectations with respect to their individual COVID-19 mitigation of transmission plans, and participant behaviours.
- Keep patrons and staff updated regarding efforts to slow transmission of the virus: communicate online and at all facilities and amenities.

► Train Staff (details in section 9, Employee and Volunteer Safety)

- Develop and train all staff on COVID-19 exposure control plans & new procedures.
- Provide the <u>BCCDC COVID-19 Symptom Self-Assessment Tool</u> and the help line 1-888-COVID19

► Outbreak Mitigation and Recovery (details in section 4)

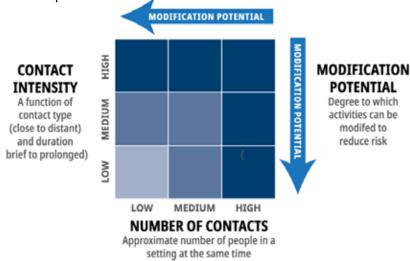
- If a case or outbreak is suspected, call 911 if it is an emergency, or 811 for health advice
- Report any suspected case(s) of COVID-19 like illness among patrons or staff to the local Health Authority Medical Health Officer.
- If a case or outbreak is confirmed, follow the orders of the local Health Authority
- Enhance cleaning and infection control measures to reduce risk of transmission in your facility.
- Ensure Self-isolation for employees who have symptoms of COVID-19 for a minimum of 14 days

B - RISK REVIEW & CONSIDERATIONS

The recreation sector has a responsibility to reduce the transmission risk of COVID-19 at our indoor and outdoor spaces and services by reducing the contact intensity and number of contacts encountered by users and reducing the risk of transmission for each contact, all while providing opportunities to recreate and improve wellbeing. In a recreation setting, this is primarily accomplished by:

- managing public space to offer physical distancing throughout the facility and during programmed activities,
- providing opportunities for hand washing/sanitizing,
- providing sanitization of high touch point areas, and
- adhering to Public Health Orders on maximum number for single event gathering.

The considerations for the processes and provisions for reducing transmission are guided by the risk rating cited in the BC's Restart Plan. By assessing the two variables of contact intensity and number of contacts, the risk can be rated as low, medium, or high. All three levels of risk are subject to physical distancing and controls (engineering, administrative, PPE) to keep risks as low as possible.



Based on the current physical distancing requirements of 2 metres between individuals, and that reopening will occur in a thoughtful and progressive manner, the recreation sector has translated this into the following principles:

- Focus on outdoor activities more than indoor activities
- Focus on outdoor unstructured usage before program-based activities
- Focus on low risk (e.g. individual) activities before higher risk (e.g. group) activities
- Focus on indoor controlled usage
- Focus on skill development before competition
- Focus on local community before extending to neighbouring communities (and only when the PHO advises that extending the geographical range is acceptable)

While local governments offer similar recreation services across the province, factors that influence how a community rates and is able to mitigate the risk of a service can vary greatly. This could mean that a service restarts in one community but does not get restarted at the same time in another community.

PROGRESSION PLANNING GUIDELINES

The planning framework below is a layered plan that broadly outlines progressive steps forward. The first layer is phases of <u>BC's "Next Steps" Plan</u>; the second layer is a recreation level system designed to enable fluid movement between levels.

This Guideline recognizes that it is up to each local government to decide how to provide its services and operations as it scales from level to level. The pace of the transition from level one to level four over time will be unique for each local government. Conditions may arise that require movement forward and back between levels as recreation expands and contracts in response to the many complex conditions in the pandemic period.

PROGRESSIVE PLANNING FRAMEWORK

Province of BC "Next Steps" PHASES

PHASE 1

Essential services and some businesses

PHASE 2

Restoration of some services, under enhanced protocols

PHASE 3

Further restoration of services, under enhanced protocols

PHASE 4

Large gatherings, conditional on vaccination or treatment

STRICTEST CONTROLS

RESTORATION PROGESSION

"NEW" NORMAL

RECREATION LEVELS of increased restarting of operations

LEVEL 1

Limited # of outdoor facilities are open for casual use (e.g. sport fields, racquet courts, washrooms)

Indoor facilities closed

Programming is all online

LEVEL 2

Expanded # of outdoor facilities are open for modified casual use (e.g. more washrooms, sport courts, table sports, some playgrounds)

Limited access to indoor facilities where physical distancing can be achieved

Programming is limited outdoor, continues online

LEVEL 3

Progressive expansion from some to all outdoor facilities open for modified casual use (e.g. sport groups begin to use amenities)

Progressive expansion from some to all indoor spaces open with measures to ensure physical distancing

Programming is expanded outdoor, is expanded indoor from limited to extensive, continues online

LEVEL 4

All outdoor facilities open for "New Normal" use

All indoor facilities open for "New Normal" use

Full programming in "new normal" phase, continues online

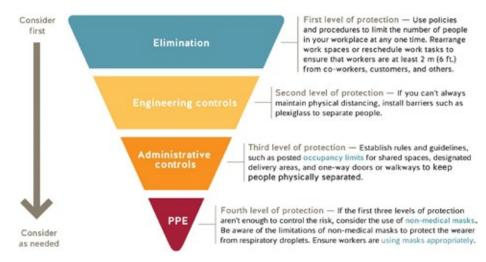
C – Local Government Strategies and Guidelines

The strategies for reducing transmission risks of COVID-19 will impact all recreation operations in different ways. How each community adapts their unique indoor and outdoor spaces, programing, and support services will vary yet based on the same goals.

For the sector, the three primary focus areas for limiting the spread of coronavirus are:

1. Physical Distancing Controls – This is the most fundamental health measure in decreasing the transmission of COVID-19. The essential implementation of this health measure is to provide at least two metres of space between people where possible.

Where physical distancing is not possible, use engineering and administrative controls, including non-medical personal protective equipment (PPE) as recommended for workplaces in WorkSafeBC's protocol levels.



- The first level is the Elimination of exposure which means ensuring a two metre distance between people. This could include physical distancing guides such as:
 - staying home when sick,
 - signage,
 - staff ambassadors.
 - delineated movement pathways (e.g. cones, ropes, floor markers, one-way flow arrows, one-patron limit at staffed stations like registration desk),
 - alternating access to amenities (e.g. close every other urinal/change stall),
 - managing occupancy limits.

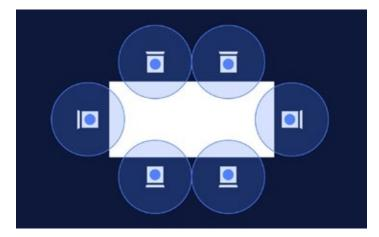
- The second level is the use of <u>Engineering controls</u> for circumstances where the two metre distance cannot be maintained, utilizing barriers such as plexiglass to separate people.
- The third level is the use of <u>Administrative controls</u> which includes signage, implementing one-way passages, touchless or low touch registration procedures, online service options, and reminders to not linger.
- The fourth level is use of <u>PPE</u> (face covering, gloves), in combination with measures taken in level two and three listed above.

PHYSICAL DISTANCING SPACE CALCULATION

To ensure a two metre distance between people, planning of indoor and outdoor space for activities must be calculated. The PHO has stressed that outdoors is safer than indoors for exposure to the virus. The planning required will be greater for indoor spaces and outdoor space amenities (playgrounds, court/sport spaces, skateparks), as the contact intensity and the number of contacts increase in indoor settings and when participants are in motion. Each recreation facility must conduct a risk assessment to identify how physical distancing will be implemented and will impact the use of a particular space.

Traditionally occupancy limits of a space are based upon practical considerations such as fire safety requirements, the number tables and chairs that fit in a space, or the movement area requirements of an activity. To ensure physical distancing, facility owners must consider how many people can fit in a space with adequate physical distancing for active versus static activity. The new physical distancing requirements will in all cases reduce the capacity of a space. Guidelines are:

 Static activities – Calculate space capacity by allowing a 1 metre radius around each person (a 1.3 metre radius from the centre of each person allows two metres between individuals) as is demonstrated in this illustration. Typically, this will reduce room occupancy by approximately 50%



Active activities (e.g. aerobics) - Calculate space capacity by allowing a 2-5 metre radius depending on the activity. For example, if a typical activity required a two metre radius pre-pandemic, that same activity would now require a three metre radius.

Spacing Guide

- 2 metre minimum distance between people
- 1 metre radius per person for static activities
- 2 metre radius per person for active activities
- 5 metre square distance per person suggested to calculate occupancy for ensuring 2 metre distance can be maintained between people
- Total occupancy The COVID-19 Guidance to Retail Food and Grocery Stores recommends a five square metre unencumbered floor space (floor space minus fittings, displays, etc.) per person when calculating the occupancy of a store. We recommend this guidance also be applied to recreation facilities.
- Unstructured activities—This type of programing includes activities like public swims, skating, skateboarding and racquet court use. These are the activities that will require participants to self-manage the most. Guidelines to determine capacity are:
 - Calculate the radius of the activity to ensure a two metre distance can be maintained between participants, recognizing this will typically require spacing of up to five metre radius. Refer to the space calculations above.
 - If the activity attracts on-lookers or a queue for participation, space could be designated for this purpose and clear indicators such as signage and/or markings on the ground will reinforce physical distancing requirements.
- Fitness/Workout Equipment Spaces

Fitness rooms are often designed to minimize space occupied by each patron. As these rooms often do not have space to adequately spread out equipment to allow for physical distancing, new strategies may be considered:

- Using the same calculations for rooms, all equipment must provide for a two metre separation between people. For equipment where the user's relative position is static (e.g. treadmill, bikes) assume a one metre radius around where the person is situated and a larger radius around equipment where the person's relative position is moving (e.g. rowing machine). If this cannot be accomplished, equipment should be removed or closed to allow adequate spacing between equipment that is in use.
- If a facility has under-used rooms or spaces not required for circulation, some equipment could be moved for use in those spaces. Equipment that requires less supervision for safety should be considered first to move to these new-use spaces.

Circulation Hallways, Entrances, Exits, Trails, or Pathways Spaces

The PHO has stated that transmission of the virus in transitory passing is a low risk. Administrative controls such as markings on the ground and signage can be used to guide patrons and staff to be courteous and avoid lingering.

- If pathways are narrow and busy, consider one-way directions.
- If one-way direction is not possible, consider signage to emphasize that the person coming into the space make way for the person leaving by stepping aside.

Structured Activities

Organizations such as sport and other user groups must establish a common understanding with recreation facility management on how the spaces are planned to be used safely with physical distancing measures. Each local government will determine whether any additional physical distancing administrative or engineering controls are the responsibility of the user group or the host recreation facility. The host recreation facility reserves the right to refuse spectators due to physical distancing concerns.

Gathering limit

The PHO order banning mass gatherings over 50 people, which is expected to be enforced through the BC Restart Plan's Phase One through Three, is specific to social gatherings that are singular, one-time events where people are engaged in one common activity. While the spirit of the order applies in all circumstances, according to the BCCDC the adherence to the 50 person limit does not apply to recreational activities where the size of space enables appropriate physical distancing between people. The Guidance to Retail Food and Grocery Stores cites guidelines that are applicable to the recreation sector: "The mass gathering Order does not apply to grocery stores. It applies to one time or episodic events which could result in people gathering closely together. Nevertheless, the spirit of the order with respect to physical distancing should be followed. This means that, for example, in large grocery stores where it is feasible to have more than 50 people, while still following appropriate physical distancing, it is acceptable to have over 50 people present at one time."

The recreation sector application of the order is as follows:

- Special events larger than 50 will not occur. The mass gathering order eliminates large event rentals and programs such as community meetings, weddings, holiday parties, and fundraising dinners.
- Gatherings of fewer than 50 people for a singular event may be hosted in recreation spaces indoor or outdoor, provided that strict physical distancing measures are in place.
- For facilities that may accommodate more than 50 people for activities that are not episodic, space calculations (see above) will guide the number of people in a space that will adhere to the physical distancing requirement. It is understood that if a space or facility cannot adhere to physical distancing requirements for a desired number of people then the number has to be reduced to that which will ensure two metres between individuals. For example, when multiple programs are taking place resulting there will be more than 50 patrons in the facility, and there must be controls in place to ensure each program space provides adequate physical distancing. Ingress and egress to that space must be managed in order to avoid any density of people in the lobby that does not allow adequate physical distancing.

Although these physical distancing measures may mean that space modifications to accommodate recreation activities, it is entirely possible to offer activities albeit the modifications will decrease participation numbers which typically will result in decreased revenue. As this will have different impacts depending on the community, each community must evaluate the impact of this financial change, and plan accordingly.

Hand Hygiene Provisions

Facility options for providing hand hygiene is very important for staff and patrons and is particularly important in indoor facilities. Ideally, patrons and staff are provided with easy access to places to wash their hands with soap and water. Where this is not possible, hand sanitizing options should be provided in convenient locations for indoor spaces. Installing hand sanitizers in outdoor spaces is recognizably less feasible; outdoor patrons are encouraged to provide their own hand sanitizers.

- Where possible, provide patrons of outdoor spaces access to indoor spaces for the purpose of hand washing.
- Ensure washrooms are always stocked with liquid soap, running water, and paper towels where touchless dryers are not provided.
- Request patrons to wash their hands before arriving at the facility.
- Encourage patrons to take personal responsibility in bringing their own hand sanitizer, particularly to spaces that do not have plentiful hand cleaning capabilities.
- Clarify with user groups their responsibility in providing hand sanitizers for their participants.
- Provide signage to remind patrons to exercise <u>public health standards</u> for hand hygiene, to refrain from touching their faces, and to follow respiratory etiquette (cough or sneeze into tissue or elbow).

Touch Point Sanitization

Cleaning and disinfecting practices and protocols have been developed by WorkSafe-BC, BCCDC, Health Canada, Vancouver Coastal Health guide for Washrooms and Showers, and webinar jointly presented by BCRPA and RFABC on COVID-19 cleaning for recreation facilities.

- It is recognized that high contact surfaces need to be cleaned more regularly. especially in situations where there is a high likelihood that you may touch your face before cleaning your hands. BCCDC provides a frequency guide. Follow the industry cleaning standards, and post the facility protocols so that patrons are aware of the frequency they can expect and the risks they will assume.
- Patrons will be instructed to not share their own equipment and to clean shared equipment before and after use.
- The most effective response will be to increase the opportunities for staff, users and visitors to wash their hands. Encourage use of soap and water access in washrooms, and strategically locate sanitizing stations for optimal access in each facility.

Signage & Communications

- Internal and external signage and communications on COVID-19 protocols related to facilities and specific service areas will be required.
- Best practice suggests signs contain information and graphics to convey such as:
 - maximum attendance or other definitions for typical activities (example: singles only for racquet sports)
 - time limits for use
 - recommendation that users to return at a different time if the facility/ space is busy.
 - encourage safe behaviour and adherence to physical distancing, hand hygiene, and respiratory etiquette (e.g. coughing into elbow), and
 - reminders to not linger in areas where physical distancing may be difficult to control.
- Ongoing public and staff education to reduce chances of complacency will be essential.

In the event of a Case or Outbreak

Should an outbreak occur, early detection of influenza-like-illness or gastrointestinal symptoms will facilitate the immediate implementation of effective control measures to limit the size and length of an outbreak. The BC Hotel Association recommended procedures for managing an exposure or potential exposure to COVID-19 and provides guidance that is applicable for recreation:

- If an employee is concerned they may have come into direct contact with an individual with COVID-19, they should monitor their own health. If they develop symptoms of COVID-19 (fever over 38 degrees, cough, respiratory issues), employers must instruct the employee not to come to work, to self-isolate, and to visit the BC Ministry of Health Self-Assessment Tool for further guidance
- Make sure employees know they should report respiratory illness to their employer. If they develop symptoms (cough, fever, fatigue, sore throat, runny nose, difficulty breathing and/or shortness of breath), they must stay home. The should also visit the BC Ministry of Health Self-Assessment Tool for further guidance,
- Employers should ensure any medical information about an employee is kept in a secure location. It may be necessary to advise other employees there has been a case of COVID-19 confirmed in the workplace. However, any disclosure should avoid identifying information and be limited to the extent it is necessary to take precautions to protect health and safety. Similarly, patron information must remain confidential if a case is confirmed.
- Post your sick policy for staff and patrons noting that illness will not be tolerated in the recreation setting. Those who are ill or symptomatic must stay home: those presenting with symptoms will be sent home.
- Identify the roles and responsibilities for staff if a case/outbreak is reported.
- Provide an isolation room on site in the event a staff or a patron falls ill.
- Develop and implement enhanced infection prevention control measures for managing ill staff or patrons.

D - Service Readiness Checklist

When assessing their risk, local governments will evaluate their various service offerings to determine their level of readiness to reestablish services. The following six areas of consideration offer a check-list of considerations:

1. Phys	sical Distancing and Limiting Gatherings
	Does the space/facility/program allow for physical distancing of the public and staff?
	Does the space/facility/program allow for controlling maximum gathering requirements?
	Have you calculated the new capacities for each programmable facility component?
	Have policies or procedures been developed for the monitoring and educating patrons about physical distancing and gathering requirements?
	Have staff been trained on proper procedures for monitoring physical distancing?
	Do you have a communications plan for sharing information on physical distancing, gathering requirements and monitoring procedures?
	Has signage been posted reminding community members to physically distance, stay home when sick, avoid lingering, and limit gatherings?
	Do you have a contingency plan in the event that mitigation and gating measures need to be reinforced due to a resurgence in COVID-19 case counts?
	Have you adjusted our emergency evacuation protocols and mustering arrangements to consider physical distancing (recognizing that physical safety in an emergency is the primary concern)?
2. Clea	ning and Disinfection Practices
	Can the space/facility/program materials be properly cleaned/disinfected regularly? The BCCDC offers guidance.
	Have maintenance plans/checklists outlining cleaning protocols and frequency been created to prepare staff for implementation?
	Have you established service levels to maintain the cleaning protocols and frequency your facility has planned?
	Have you secured cleaning/disinfection supplies (see <u>WorkSafeBC Guide</u>) and non-medical PPE for staff?
	Do you have a plan in place for securing additional cleaning/disinfection supplies within the supply chain?
	Have you trained staff on proper cleaning/disinfection?
	Do you need to provide hand sanitizer to users?
	Have you posted information for patrons on your cleaning and disinfection practices (e.g. how often spaces are cleaned?)
	Have you considered requiring patrons to clean equipment after use? If so, have you provided the required cleaning supplies?

3. Staf	f Capacity
	Do you have a staffing plan in place to reopen spaces/facilities/programs?
	Do you need to repurpose staff (e.g. full time to staff seasonal operations; admin shifting to maintenance/sanitization roles, etc.)?
	Is there a plan in place for protecting vulnerable/high-risk staff?
	Is there a contingency plan in place in the event of losses in staff capacity?
4. Mea	sures to Protect Staff and the Public
	Do you have a clearly stated policy that every employee adheres to regarding the absolute need to stay home if sick or experiencing <u>symptoms of COVID-19</u> ?
	Do you have a policy identifying when and what PPE is needed for staff?
	Have you secured a supply chain for the necessary PPE?
	Have you trained staff on the proper use and disposal of PPE?
	Is there a policy in place regarding hand washing/sanitizing frequency of staff?
	Do you have updated emergency contact information for staff?
	Have you updated your first aid protocols, supplies, and dedicated rooms?
5. Site-	-Based Questions
Based	-Based Questions on the specifics of your spaces, facilities and programs, have you created a plan for additaff and user protective measures that may be required? This may include:
Based	on the specifics of your spaces, facilities and programs, have you created a plan for addi-
Based tional s	on the specifics of your spaces, facilities and programs, have you created a plan for additaff and user protective measures that may be required? This may include:
Based tional s	on the specifics of your spaces, facilities and programs, have you created a plan for additaff and user protective measures that may be required? This may include: Do you need/have updated emergency contact information for patrons?
Based tional s	on the specifics of your spaces, facilities and programs, have you created a plan for additaff and user protective measures that may be required? This may include: Do you need/have updated emergency contact information for patrons? Do you have a plan to offer health screenings for staff? For patrons?
Based tional s	on the specifics of your spaces, facilities and programs, have you created a plan for additaff and user protective measures that may be required? This may include: Do you need/have updated emergency contact information for patrons? Do you have a plan to offer health screenings for staff? For patrons? Are you able to limit the number of patrons or stagger entry times? Can signage be installed reminding the public to physically distance, limit gatherings, stay home when sick, wear face coverings if necessary, and practice proper personal
Based tional s	on the specifics of your spaces, facilities and programs, have you created a plan for additaff and user protective measures that may be required? This may include: Do you need/have updated emergency contact information for patrons? Do you have a plan to offer health screenings for staff? For patrons? Are you able to limit the number of patrons or stagger entry times? Can signage be installed reminding the public to physically distance, limit gatherings, stay home when sick, wear face coverings if necessary, and practice proper personal hygiene per CDC guidance? Will adjustments to equipment or office space be needed to meet physical distancing
Based tional s	on the specifics of your spaces, facilities and programs, have you created a plan for additaff and user protective measures that may be required? This may include: Do you need/have updated emergency contact information for patrons? Do you have a plan to offer health screenings for staff? For patrons? Are you able to limit the number of patrons or stagger entry times? Can signage be installed reminding the public to physically distance, limit gatherings, stay home when sick, wear face coverings if necessary, and practice proper personal hygiene per CDC guidance? Will adjustments to equipment or office space be needed to meet physical distancing and/or reduce common touch points?
Based tional s	on the specifics of your spaces, facilities and programs, have you created a plan for additaff and user protective measures that may be required? This may include: Do you need/have updated emergency contact information for patrons? Do you have a plan to offer health screenings for staff? For patrons? Are you able to limit the number of patrons or stagger entry times? Can signage be installed reminding the public to physically distance, limit gatherings, stay home when sick, wear face coverings if necessary, and practice proper personal hygiene per CDC guidance? Will adjustments to equipment or office space be needed to meet physical distancing and/or reduce common touch points? Have you developed a drop-off system for childcare programs?
Based tional s	on the specifics of your spaces, facilities and programs, have you created a plan for additaff and user protective measures that may be required? This may include: Do you need/have updated emergency contact information for patrons? Do you have a plan to offer health screenings for staff? For patrons? Are you able to limit the number of patrons or stagger entry times? Can signage be installed reminding the public to physically distance, limit gatherings, stay home when sick, wear face coverings if necessary, and practice proper personal hygiene per CDC guidance? Will adjustments to equipment or office space be needed to meet physical distancing and/or reduce common touch points? Have you developed a drop-off system for childcare programs? Is there an isolation room on-site in the event someone falls ill during a program?
Based tional s	on the specifics of your spaces, facilities and programs, have you created a plan for additaff and user protective measures that may be required? This may include: Do you need/have updated emergency contact information for patrons? Do you have a plan to offer health screenings for staff? For patrons? Are you able to limit the number of patrons or stagger entry times? Can signage be installed reminding the public to physically distance, limit gatherings, stay home when sick, wear face coverings if necessary, and practice proper personal hygiene per CDC guidance? Will adjustments to equipment or office space be needed to meet physical distancing and/or reduce common touch points? Have you developed a drop-off system for childcare programs? Is there an isolation room on-site in the event someone falls ill during a program? If you are providing food, what policies are in place for food deliveries and distribution?

- 6. Financial Considerations due to COVID 19 implications, participation is expected to decrease and costs to operate are going to increase.
 - ☐ What budget review is needed to determine the financial viability of offering a program or service under restriction requirements?
 - ☐ What are the financial expectations for offering a service?
 - □ What financial modeling need to be considered?
 - ☐ Will further investments be needed for marginalized communities (e.g. washroom access)?
 - □ Do you need to reconsider your fees?

E – Monitor and Evaluate

As steps forward are taken, the goal is to keep moving forward while recognizing steps back may be necessary. Monitoring and evaluating may include:

- ☐ Change course as PHO orders and directives are announced
- ☐ Identify what is working well seek feedback from patrons and staff
- ☐ Keep informed through recognized partnering agencies as they evaluate and adjust their practices
- ☐ Monitor incidences and solicit support from local health authority
- ☐ Expect fluidity of movement between levels as evaluation indicates
- ☐ Keeping informed through trusted sources such as the BCRPA website.

The following decision-making model demonstrates an effective process:



APPENDIX 2 – SECTION 5 Service Area Specific Measures

This Appendix appears on the following page due to it's irregular size.

ea Specific Measures, Pla												
orts Section 5 of the	Recreation and Parks Sector (Guideline for Restarting										
ng purposes	Physical Distance - 2 meters	Max capacity - based on 2 metres distancing	Personal Protection Equipment for staff if/as	Staff training required	Cleaning and disinfecting - including	Frequent hand washing or the capacity to	Signage Messaging: date, logo, general	Self isolation of those with symptoms -	Provincial Regulations/Local Health	Provincial Sports Organization/Local Sports	Local Political Policy/Community	Timing Consider
, Recreation Level 3; ation Level 4			, and a second			,,,,,,,,,,,,,,,,,,,,,,,,,,,,,,,,,,,,,,,	process, appealite man actions	Surgerina Se Ed	notice by	or guarations		
If closed prep trails for opening, ensure all safety hazards are dealt with	Yes/No : Yes where possible Customers: Encourage to stay apart Staff: When maintaining Mitipation: Signage primarily, encouraging one way traffic	Yes,No Yes where possible Customers: Reminder of spacing Staff: //d/ Mitigation: Minimize group sizes on trails	Yes/No Yes for maintenance Customers: Personal choice Staff: As required Mitigation: Minimal	Yes,No: Yes Customers: n/a Staff: Communication. About COVID and company policies Mitigation: minimal, updates	Yes/No: Possible Customers: n/a Staff: As required if any high touch areas present Mitigation: n/a	Yes,Nio: No Customers: Encourage handwashing before and after Staff: n/a Mitigation: Signage	Yes/No: Yes Customers: In highly visible area Staff: Update info Mitigation: Ensure accuracy and current info	Yes/No: No Customers: Signage Staff: Send home Mitigation: Send home	Yes,No: Yes Customers: Update Staff: Update Mittigation: Signage determine level require	Yes/No: n/a Customers: n/a/ Staff: n/a d Milligation: n/a/	Yes/No: Yes Customers: Encourage outdoors Staff: Maintain Mitigation: As required	Yes/No: Yes Customers: Open space Staff: Schedules Mitigation: Monitor
	reu/Noc-Possible Customers: Outdoor programs can maintain distance. Consider marking areas with cones or flagging tape to assist. Sast as suspervise distance between themselves and participants Mitigation: Signage and makers where necessary	Yes/No: Yes Customer: Yes Staff: Maintain 2m between staff and participants Mitigation: Use markers where required such as cones of flagging tape, or natural barriers such as trees, thrubs. Know your capacity for an area	Yes/No: No Customers, No, unless they are more comfortable with PPE Staff, As required Mitigation: AR staff can access a mask and glowes in case they are required.	Yes/No: Yes Customes: n/a Staff: Yes. About COVID and company policies Mitigation: updates as required	Yes/No: Possibly depending on use of squipment, washroom, con- customers: No Staff: Possibly depending on use of equipment, washrooms, etc. Mitigation: Staff to carry hand sanitizer, tissues and ziploack bags for garbage where required.	Yes/No: Yes Customers: Encourage handwashing before and after activity Staff: Encourage before and after Mitigation: Signage and access to hand washing station	Yes/No Yes Customers: Washrooms, high touch point sports (e.g. garbage birs) Staff: Update into and ensure signs have not been vandatized/removed Mitigation: Ensure accuracy and current info	Yes/No: Yes Customers: Signage: Space for a participant to self-solutio until someone can collect them if they are unable to return home on their own. Staff: Send home Mitigation: Send home	Yes/No: Yes Customer: Update Staff: Update Staff: Update Mitigation: Follow policies and procedures based on current health advice	Yes/No: Possible Customers: Provide COVID plan Staff: Provide COVID plan Misigation: Monitor	Yes/No: Yes Customers: Encourage outdoors Staff: Mainrain Mitigation: As required	Yes/No: Yes Customers: Open space Staff: Schedules Mitigation: Monitor, Where back-to-back programs run in the same space ensure gap between end of one and beginning of next t minimize overlap of customers
	rea, No. Ver this is possible conditions to stay 2m apart, choose activities where this is possible, snacks and knocks can be active while stiff on the ground in circle, each 2m away from one another start staff will supervise children and ensure they are keeping their distance Minigation Signage at check in at check out for Minigation Signage at check in at check out, for a country and a series of markers (cones, flagging spape, circ.)	Yes/No: Yes: Consider marking areas Customers: Consider marking areas from participants Staff: Consider marking areas from participants Mitigation: Use markers where required such as cones or flagging to pe, or natural barriers such as trees, shrubs	Yes/No: No Customers, No, unless they are more comfortable with PPE Staff, As required Mitigation: All staff can access a mask and gloves in case they are required.	Yes/No: Yes Customes: n/a Ssaff: Yes. About COVID and company policies Mitigation: updates as required	Yes, No: Possibly depending on use of equipment, washrooms, etc. Customers: No Staff: Possibly depending on use of equipment, washrooms, etc. Mitigation Staff can access hand sanitizer, tissues and splaces bags for garbage where required.	Yes/No. Yes Customers: Encourage before and after, as well as before and after food and beverage consumption and washroom breaks Saff: Encourage handwashing before and after activity, as well as before and after tood and beverage consumption and washroom breaks Mitigation: Signage, Access to hand washing station	Yes/No: Yes Customers: Washrooms, high touch point sport (eg, garbage bins) Staff Update info and ensure signs have not been vandalized/menwed Milligation: Ensure accuracy and current info	Yes/No: Yes Customers: Space for a participant to self- solate with a leader until parent or caregiver can collect them. Immediate withdrawal from program. Staff: Send home Militigation: send home	Yes,/No: Yes Customers: Update Staff: Update Mitgaston: Follow policies and procedures based on current health advice	Tes/No: Possible Customer: Provide COVID plan Staff: Provide COVID plan Mitgation: Monitor	Yes/No: Yes Customer: Encourage outdoors Staff: Mairtain Miligation: As required	Yes/No: Yes Customers: Open space Staff: Schedules Mitigation: Monitor. Schedule program areas to avoid overlappying groups
	Test/No: Vec Customers: Encourage to stay apart Staff: Mitigation: Consider separate entrance and exit points, no competitive games, only skill practice	Yes, No. Yes Customers: Consider marking areas Staff: Consider marking areas Mitigation: Use markers where required such as cones or flagging tape	Yes/No: Customers: Personal choice Staff: As required Mitigation: Access to masks or gloves if required	Yes/No: Yes. Customers: n/a Ssaff: About COVID and company policies Mitigation:	Yes/No. Yes Customers: Ssaff: Wash/ (sinfact hands before and after Mitigation: Increase frequency of cleaning high touch areas such as handles on gates	Yes/No Customers: Encourage before and after entr soft: Wesh hands before/after Mitigation: Signage	Yes/No: Yes Yusthmers: Washrooms, Nigh touch point sports (e.g. garbage hins) Staff ugdate into and ensure signs have not been vandalized/removed Miligation: Ensure accuracy and current into	Yes/No: No Customers: Signage Souff: Send home Mitigation: Send home	Yes/No: Yes Customer: Update Senff: Update Mitigation: Follow policies and procedures based on current health advice	Tes/No: Possible Customer: Provide COVID plan staft: Provide COVID plan Miligation: Monitor	Yes/No: Ves Customer: Encourage outdoors Staff: Maintain Miligation: As required	Yes/No: Yes Customers: Open space Saff: Schedules Mitigation: Monitor and capacity to monitor
	Yes/No: Yes Customers: Encourage to stay apart. Avoid sharing equipment Staff: Configure workspace to keep 2m Miligation: Use signage to remind customers	Tes/No: Ves Customers: n/a Staff: Calculate capacity Mittigation: As possible, book times orline, schedule times to avoid customer overap and consider limited use of golf curts	Tes/ho Customers: Personal choice Statt: Access to marks or gloves if required Mitigation:	Tes/No: Yes. Customes: n/a Statt: About COVID and company policies Mitigation:	Yes/No Customers: n/a Staff: Create a plan and schedule of cleaning Mitigation: Monitor	Yes/No Customers: Recommend handwaching before and after activity Staff: Recommend a handwaching schedule Mitigation: Provide access to hand washing stations: Consider providing hand santifaces for customers	Yes/No: Yes Customers: Suggested at washrooms, high touch point optos (e.g., garbage bins) Staff: Update into and ensure signs have not been vandalised/removed Mitigation: Ensure accuracy and current info	Yes/No Customers: Signage to inform. Space to solate until Customer can go home Staff: Send home Mitigation: Send home	Yes/No: Yes Customers: Update staff: Update Staff: Update Mitigation: Follow policies and procedures based on current health advice	Yes/No: Possitio Customers: Provide COVID plan Staff: Provide COVID plan Miligation: Monitor	Yes/No: Yes Customers: Encourage outdoors Staff: Maintain Mitigation: As required	Yes/No: Ves Customers: Open space Staff: Schedules Mitigation: Monitor
	Yes/No: Yes Customers: Encourage to stay apart Staff: Maintain 2m Mitigation: Signage, one way traffic	Yes/No: Yes Customer: Consider marking areas Sraff: Modify Indoor areas if possible Mitigation: Signage	Yes/No: No Customers:Personal choice Staff: As required Mitigation: Staff have access to mask and gloves if required	Yes/No: No Customers: n/a Staff: Communication for staff monitoring sites, COVID Mitigation: Minimal, updates	Yes/No: No Customer: n/a Staff: Consider schedule for high touch areas Mitigation: n/a	Yes/No: No Customers: Encourage handwashing before and after launch Staff: Encourage handwashing Mitigation: Signage and provide access to hand washing station. Consider providing hand sanitizer	Yes/No: Yes Customers: In highly visible area Staff: Update info Mitigation: Ensure accuracy and current info	Yes/No: Yes Customers: Signage Staff: Send home Miligation: Send home	Yes/No Yes Customer: Update Sraff: Update Mitigation: Signage to determine level required	Yes/No Possible Customers: Provide COVID plan Staff: Provide COVID plan Mitigation: Monitor	Yes/No Customers: Staff: Mitigation:	Yes/No Customers: Staff: Mitigation:
	Yes/No: Yes Customers: Encourage to stay apart Staff: Mitigation: Consider separate entrance and exit points, no competitive games, only skill practice	Yes/No: Yes Customers: Consider marking areas Staff: Consider marking areas Mitigation: Use markers where required such as cones or flagging tape. Know your max capacity	Yes/No Customers: Personal choice Staff: Access to masks or gloves if required Mitigation:	Yes/No: Yes. Customers: N/a Staff: About COVID and company policies Mitigation:	Yes/No: Yes Customers: Consider asking them to disinfect equipment before they arrrive Staff: Plan a cleaning schedule Mitgation: Increase frequency of cleaning high touch areas such as handles on gates	Yes/No No Customers: Encourage before and after Ssaff: Was/h (disinfect hands before and after Mitigation: Signage and provide access to hand washing station	Yes/No: Yes Customers: Suggested signs in washrooms, high touch point spots (e.g. garbage bins) Staff: Update into and ensure signs have not been vandable(riemoved Mitigation: Ensure accuracy and current info	Yes/No: No Customer: Signage Staff: Send home Miligation: Send home	Yes/No: Yes Customer: Update Staff: Update Mitigation: Follow policies and procedures based on current health advice	Yes/No: Possible Customers: Provide COVID plan Staff: Provide COVID plan Mitigation: Monitor	Yes/No: Yes Customers: Encourage outdoors Staff: Maintain Mitigation: As required	Yes/No: Yes Customer: Open space Staff: Schedules Mitigation: Monitor
	Yes, Noc. Yes. Customers: Recommen only playing singles uniscaboth doubles partners are members of same household. Suggest no evapping of ends or swap on opposite disset on the Mark balls so players only shandle their own balls. Statt: n/a Mitigation: Signage	Yes/No: n/a Customers: Consider marked spaces for player waiting their turn to use the court Staff: Know capacity. Mitgaton: Signay. Consider online booking of times and staggered access to courts to avoid overlap.	Yes/No: No Customent: No Statil: Access to masks or gloves if required Mitigation: n/a	Yes/No: Possible Customers: n/a staff: #staff present, COVID and company policies Mitigation: n/a	Yes/No: Possibly Customers: n/a Staff: Scheduled cleaning of high touch area such as gates, garbage can Mitigation: Signage	Yes/No: No Customers: No, could recommend hand sanitizer before consuming food or drink Staff: If present recommend handwashing Mitigation: Signage	Yes/No: Yes Customers: Yes Staff: n/a Mitigation: Signage is up-to-date	Yes/No: Yes Customers: Signage to notify of symptoms and when to suff-is-bate Staff: n/a Mitigation: Signage	Yes/No: Yes Customers: Update Staff: Update Staff: Update Mitigation: Follow policies and procedures based on current health advice	Yes/No: Possible Customers: Provide CDVID plan and rules for play Staff: Provide CDVID plan and rules for play Mitigation: Signage	Yes/No Customers: Staff: Mitigation:	Yes/No Customers: Staff: Mitigation:
	Yes/No : Yes Customers: Encourage to stay apart Staff: Mitigation: Signage	Yes/No: Yes Customers: Encourage to stay 2m apart when not it a cubicle Staff: Monitor Mitigation: Signage, markers for queues	Yes/No Possible Customers: Personal choice Staff: Staff doing the cleaning should have access to PPE as required by the products they are using Mitigation: Provide hands-free hand washing or hand sanitizer stations	Yes/No: Yes for cleaning Customers: n/a Ssaff: Provide COVID plan Mitigation: Update as required	Yes/No Yes Customers: n/a Ssaff: Regular clearning and disinfecting of frequently touched surfaces and resupply of hand soap and sanitizer Mitigation: Daily schedule	Yes/No Yes Customers: Encouraged and reminded Staff: Encouraged and reminded Mitigation: Signage, soap and/or hand sanitizer available	Yes/No Yes Customers: n/a Staff: Monitor Mitigation: Update as necessary	Yes/No No Eustomers: Reminders to stay home if Feeling unwell Staff: Stay home Miligation: Signage	Yes/No 'Yes Customers: Provide necessary into through signage Staff: Provide COVID plan Milligation: Update as necessary	Yes/No Yes Customers: Provide necessary info through signage Staff: Provide COVID plan Mitigation: Update as necessary	Yes/No Yes Customers: Provide necessary info through signage Staff: Provide COVID plan Mitigation: Update as necessary	Yes/No Customers: Staff: Mitigation:
	Yos/No: Possible Customers: Encourage to stay apart Staff: Maintain Mitigation: Ongoing reminders & barriers	res/fibr. Yes Customers: Limit runmbers Staff: Create structure for distancing Mitigation: Education, physical barriers, mark areas	res, fine. Yes Customers: Personal choice Staff, Access to macks or gloves if required, access to samitizer Mitigation: As required	res/hor. Yes Customers: n/a Staff: Best practices for working with tots age. About COVID and company policies Mitigation: Programming, COVID plan in place	Yes/Nev Zes Customers: Consider asking them to use hand sanitizer when the arrive and leave Staff: Follow cleaning schedule and ongoing during program as needed. Mitgation: Ongoing cleaning and sanitizing of space	ves/five Ves Customers: Yes. Follow a schedule to take toos to wash hands Staff: Yes Mitigation: Provide access to hand washing station	Vec/No: Yes Customers: Read through with tots Staff: Ensure into is available Mittigation: Explain signage or "rules" to children. Consider visual signs	Toe/flor. Vis Customers: Immediate withdrawal from program Staff: Sand home as per policies Mitigation: Immediate removal and contact with parent	Yes/No: Ves Customers: r/2 Staff: Meet guidelines as set-out for the age group Milipation: Program/COVID plan in place. Follow policies and procedures based on current health advice	Yes/No: No Customers: n/a Staff: n/a Mittigation: n/a/	Vec/No: Yes Customers: Parental need Staff: Employment Mitigation: Errore customer needs are being meet safely	Fes/No: Yes Customers: Requirements Staff: Capacity Mitigation: Must be totally ready for this age group or not at all
Please refer to the Guidelines as jubilished by the Lifetaving Society https://www.lifetaving.bc.ca/are https://www.lifetaving.bc.ca/are sca/Admin/Content/images/Dash board risinedly upload/Dash board risingthey/Dash Dash California for fixed proposing. BCS Pool and Lifetaving. BCS Pool and Lifetaving. May_19, 2020.pdf	resc(No. Customers: Statt: Mitigation:	res/No Customers: Ssaft: Miligation:	res,Pilo Coutlomers: Staff: Mitigation:	res/tho Customers: Staff: Miligation:	ves/Ne Customers: ssaft: Mitigation:	Ver.Pilo Customers: Seaff: Milligation:	nes/ho Customen: Staff: Miligation:	Yes/No Customers: Sourt: Metgastion:	Yes/No Customers Scaff: MREgation:	res,Pto Customers: staff: Miligation:	res/No Customers: Staff: Affigation:	Rufer to Lifeszving Guidelines
	Troubble Countries to stay aport Staff: Design programs to encourage distance Militigation Reminders by staff, signage for older children	rischen ves Customers: Unit numbers Staff: Remind participants Staff: Remind participants Mitigation: Signage, markers such as tape, contex, objects	rescher. President Customers: Persident Indice Staff: Ar required Mitigation: Access to marks or gloves if required, access to sanitizer	rischio. Yes Customers: Okour COVID and company policies Staff: About COVID and company policies Mitigation: Update training and policies as required:	Trachino Yes. Customers: All. Staff: Foliow-schedule for frequently touched unificates Minigation: Schedules, peer reminders	Guidho Yes Cactomers Economic on they arrive, before or after food and beverage consumption, before or after food and beverage consumption, before or after weatherom breaks and before leaving the program food and the series of	res/fib Ves. Customers: In high contact areas Staff: Monitor Mitigation: Use of images as well as written sigm for those who can't yet read, replace and update as necessary	Text/his visc cuttoment-Space for a participant to self- sorbite with abader until parent or cregiper can collect them. Immediate withdrawal from program. Addingation, Send home and follow company porticipants.	Trengho to a Customers: n/a Suff. More guidelines as set-out for the age group Mitigation: Program/COVID plan in place. Follow policies and procedures based on current health advice.	res/fito / Yes Customers: Provide COVID plan Staff: Provide COVID plan Mittigation: Update as required	res/fibr. Visi Customers: Provide COVID plan Staff: Provide COVID plan Milityation: Update as required	For/Mo Coutomers: Staff: Miligation:
	Page purposes attors towns 1/2 flowers are count 1; flowers are count 1	In purposes Anyphical Dilatance - 2 meters Anyphical Dilatan	Appropries And companies and contract of the	Application for the control (2) Control of (2	Reported And a report of the control of the contro	The control of the co	And the control of th	Service of the control of the contro	Part Part	Part Part	Part	Part Part

Colour Definitions: Green: low risk/mitigation -Recreati Yellow: Moderate Risk/Mitigation, R Red: Higher risk/mitigation Recreati	ion Levels 1/2; Recreation Level 3; Ion Level 4	Physical Distance - 2 meters	Max capacity - based on 2 metres distancing calculations & unencumbered floor space	Personal Protection Equipment for staff if/as required		Cleaning and disinfecting - including schedules	Frequent hand washing or the capacity to provide	Signage Messaging: date, logo, general practices, specific instructions	Self isolation of those with symptoms - containment area	Provincial Regulations/Local Health Authority	Provincial Sports Organization/Local Sports Organization	Local Political Policy/Community	Timing Consider
Programming Youth		Yeu/No. Cuutomers: Encourage to stay agant Statif. Antigation:	res/no ves Customers: Cluit numbers Staff: Remind participants Staff: Remind participants Mitigation: Signape, murkers such as tapo, somet, coljects	resche Possoble Costomers: Personal choice Staff: as required Minigation: access to marks or gloves if required access to sanitizer	res/hor Vec Customers: No About COVID and company policies Millipation: Updaze training and policies as wequired:	Trachin - Yes Customers: (A) Customers: (A) Customers (A) Statisfied on the dule for frequently touche starfactors was a starfactor of the dules, peer reminders Mitigation: Schedules, peer reminders	Tex.No. Yes Colorange once they arrive, before or after food and beverage occurrency. Colorange of the Color	Teujha - Yes Gustaners: Va Staff Monitor Miligation: Replace and update as necessary d	Nou/No Yes Luctoners: Space for a participant to self- solate with a lauder until parent or carejore acr otlest them: Immediate withdrawal from program. Salf: Seed home Mitigation: send home	Fortific to Educations of the State	entigation. Update as required	Roufule Vies Costonere: Provide COVID plan Staff: Provide COVID plan Milligation: Update as required	Trumbe Coutomers Sauft Miligation:
Programming Adults		Yes/Nov: Yes Quartomers: Encourage to stay aport Staff: Design programs to enable 2nd distancing Maggation: Signage, marking space with conex, Tapo etc.	is/No Yes Customers: Limit numbers Starff: Remind participants Mitigation: Sprage, markers such as tape, cones, objects	Yes/No Possible Customers: Personal rhoice Staff: as required Mingistem: access to marks or gloves if required access to sambiter	res/nor vec customers: No About COVID and company policies Staff: About COVID and company policies Mittigation: Update training and policies as required	Yes/No Yes Customer: All State for frequently touche state frotow schedule for frequently touche surfaces Mitigation: Schedules, peer reminders	Yes/No. Yes Customers: Encourage once they arrive, before or after food and beverage memory and the control of the control of the troubs and before leaving the program staff: Once they arrive, before or after food and beverage commytion, before or after workroom breaks and before leaving the program Affigients: Signage, added to the program and the provided access to hand work staffing.	Yee/No. Yes to fight fouch areas Staff Monitor Miligation: Registee and update as necessary of	Soft Mere guidelines as set out for the age group. Affigition for Program/COVD plan in place. Follow policies and procedures based on sometiment health advice.	Versified Yes Customers: n/a Staff: Meet guidelines as set-out for the age group Miligation: Program/CDVI/D plan in place. Follow policies and procedures based on current health advice	Nes/No. Yes Customers: Provide COVID plan Staff: Provide COVID plan Minigation: Update as required	Yes/No Yes Customers: Provide COVID plan Staff: Provide COVID plan Miligation: Update as required	Yes/Wo Coustomers: Staff: Antigation:
Programming Seniors		rec/No: Yes Customers: Encourage to stay spart Staff: Maintain distantance Miligation: Design programs to maintain distancing	Yes/No Yes Customer: Limit numbers Staff: Create structure for distancing Mitigation: Education, physical barriers	Yes/No: Yes Customer: Access to masks or gloves if required Staff: access to masks or gloves if required, access to sanitizer Mitigation:	Yes/No: yes Customers: Statl: About COVID and company policies Mitigation:	Yes/No Yes Customers: Cleaning space & sanitizing Staff: Follow cleaning schedule and ongoing during program as needed Mitigation: Ongoing cleaning and sanitizing of space	Yes/No Yes Customers: Yes Stadt: Yes Stadt: Yes Mitigation: Before and after the program, during the program as required. Provide access to hand wash station. Consider providing hand sanitizer	Yes/No: Yes Customers: Staff: Monitories signs are in a legible font. Reglace and update as necessary	Sraff: Meet guidelines as set-out for the age group Mitigation: Program/COVID plan in place. Follow policies and procedures based on current health advice	Yes/No Yes Customers n/a Staff: Meet guidelines as set-out for the age group Mitigation: Program/COVID plan in place. Follow policies and procedures based on current health advice	Yes/No Yes Customers: Provide COVID plan Staff: Provide COVID plan Mitigation: Update as required	Yes/No Yes Customers: Provide COVID plan Staff: Provide COVID plan Mitigation: Update as required	Yes/No Customers: Staff: Mitigation:
Camping	Suggest people follow the guidelines as set out by BC Parks (for discussion)	Yes/No Customers: Encourage to stay apart Staff:	Yes/No Customers: Staff:	Yes/No Customers: Staff:	Yes/No Customers: Staff:	Yes/No Customers: Staff:	Yes/No Customers: Staff:	Yes/No Customers: Staff: Mitigation:	Yes/No Customers: Staff:	Yes/No Customers: Staff:	Yes/No Customers: Staff:	Yes/No Customers: Staff:	Yes/No Customers: Staff:
Facility Rentals/Bookings	Assume we are talking about rentals of indoor facilities here	Mitigation: Yes/No: Possible Customers: Encourage to stay apart	Mitigation: Yes/No Customers: Forcurage 2m distance	Mitigation: Yes/No Customers: Personal rhoice	Mitigation: Yes/No Customers: Inform cental of company policies	Mitigation: Yes/No Customers: Suggest they bring their own	Mitigation: Yes/No Customers: Ensure access to hand washing		Mitigation: Yes/No Customers: Sienage Partiriants must leave	Mitigation: Customers: Update	Mitigation: Yes/No Yes Customers: Provide COVID plan	Mitigation: Yes/No Customers:	Mitigation: Yes/No Customers:
		Customers: Encourage to stay apart Staff: Mitigation: Ensure the max number of people per space is calculated and available for staff prior to booking	Yes/No. Customers: Encourage 2m distance Staff: Monitor Mitigation: Contracts identify max capacity, signage as reminders	aid station if required	Yes/No. Customers: Inform rental of company policies related including COVID specific info Staff: About COVID and company policies Mitigation: ensure contract provides info related to COVID policies and requirements of renter	Customers: Suggest they pring their own hand sanitize \$1.4ff. Monitor Mitigation: Ensure cleaning protocols are followed. Consider cleaning/disinfection rental space before and following rental, consider providing hand sanitizer for customers	Customers: enzure access to hand washing area Staff: Ensure access to hand washing area. Mitigation: Consider providing hand sanitize for staff and/or customers	recyrencers: Reminder signage Staff: n/a Miligation: Update as necessary	Yea/No Customers: Sigrage, Particiants must leave if they have symptoms stadf: Send home Minigiston: Follow policies and procedures based on current health advice	Staff: Update Milligation: Follow policies and procedures based on current health advice	Staff: Provide COVID plan Mitigation: Update as required	Customers: Staff: Militigation:	Customers: Starff: Mittigation:
Community Center	Wondering if we refer to our overal guidelines for this section? Or do we expand out the various areas within a center (gym, fitness area, multipurpose rooms, racquet courts, waiting areas, change rooms)	Yes/Nio Customers: Encourage to stay apart Staff: Modify work spaces and other controls Mitigation: Consider signage, marking areas, single pathway flow	Yes/No. Customers: Staff: Culculate max capacity for each area. May require additional staffing. Mitigation: Monitor usage.	Yes/No Customers: Personal choice Staff: access to marks or gloves if required, access to sanitizer Mitigation:	Yes/No Customers: n/a Staff: About COVID and company policies Mitigation:	Yes/No Customers: Signage to inform customers of cleaning protocol Staff: Create and maintain cleaning schedule. Mitigation: Monitor	Yes/No Customers: Ensure access to hand washing area Staff: Ensure access to hand washing area and provide hand sanitizer Mitigation: Signage, coap, hand sanitizer. Provide access to hand wash station		Yes/No Customers: Staff: Mntigation:	Yes/No Customers: Staff: Mitigation: Follow policies and procedures based on current health advice	res/No Customers: n/a Staff: n/a Mitigation: n/a	Res/No Customers: Staff: MRIgation:	Yes/No Customers: Staff: Mitigation:
Skateboard Park		Yes/No Yes Customers: Encourage to stay apart Staff: White maintaining Mitigation: Signage, markers to space those waiting their turn, separate entrance and exit areas	Yes/No Yes Customers: Limit numbers Staff: Monitor numbers Mitigation: Signage	Yes/No No Customers: Personal decision Staff: n/a Mitigation: Use own equipment	Yes/No No Customers: n/a Staff: provide COVID plan Mitigation: Update as required	Yes/No Yes Customers: n/a Staff: Touch points if they exist Mitigation: Signage	Yes/No No Customers: Encourage before arriving and after leaving Staff: Before or after maintenance Mitigation: Signage. If possible, provide access to hand wash station	Yes/No Yes Customers: Reminders Staff: Monitor Mitigation: Update as needed	Yes/No Yes Customers: Avoid park and stay home Sraff: Send home Mittigation: Send home	Yes/No Yes Customers: Ensure compliance Staff: Monitoring Mitigation: Monitoring	Yes/No n/a Customers: n/a Staff: n/a Mitigation: n/a	Yes/No Customers: Staff: Mitigation:	Yes/No Customers: Staff: Mitigation:
Arena		Trou/ho two Customers: Maintain 2m Staff: Maintain 2m Miligation: Signage, regulations or closure, marking ice with pylons etc	Yes/No Yes Customers: Numbers to be determined based on risk CEB ornisk CEB Staff: Modify work area as needed Mitigation: Mate number allowed. Consider smaller group sizes. Consider so sharing of equipment. Consider minimizing eliminating access to change rooms in early levels	Yes/No. No. Customers: Personal decision Suff: Personal decision. Access to mark and gloves if required Mitigation:	Yes/No Yes Customers: n/a Staff: Ceaning and disinfecting high touch surfaces and restal gaar, about COVID and company policies Mittgation: Additional signage	Fec/ho: Yes Customers: n/a Staff: Following cleaning schedule especials of high touch surfaces and rental gear. Mitigation: Additional signage, cleaning schedule. Consider not renting equipment.	res/he: Possibly Customers: Encourage before and after or before and after food and beverage consumption Staff: Encourage before and after or before and after food and beverage consumption, and after chaining and disinfecting Milippation: Signage, provide access to hand wasting station or santising station as available	YedNo Ye Customer Provide info Saff: Monitor Migation: Monitor	Feg/ho / Yes Customers: Send home Start: Send home Miligation: Send home	Fes/No Yes Customers: Ensure compliance part: Monitor Multigation:Sotalf monitoring	Fischio Ves Customers: Provide COVID plan Staff: Provide COVID plan and confirm staff training Mitigation: Monitor	res/No Customers: Suff: Mitguition:	Feu/No Customers: Suff: Mitigation:
Basketball Courts	Organized sport, pick-up, social distancing	Yes/No Yes Customers: May not be required in Level 4 Staff: As required Mitigation: Signage, regulations or closure	Yes/No Yes Customers: Number to be determined for court size Staff: Mitigation: Max number allowed	Yes/No No Customers: Personal decision Staff: n/a/ Mitigation: Own ball	Yes/No No Customers: n/a Staff: n/a/ Mitigation: n/a/	Yes/No Yes if required Customers: Bringing own equipment, pickin up after Staff: maintenance as required Mitigation: basic deaning; outdoor minimal, in door limit additional equipment	Yes/No Yes gCustomers: Encourage before & after Staff: n/a Mitigation: signage, washing station, sanitizing as available	Yes/No Yes Customers: Set out regs Staff: Monitor Mitigation: Critical for the space to ensure correct social distancing or closing down	Yes/No Yes Customers: Remove Staff: n/a Mittigation: Signage, removal	Yes/No Yes Customers: Ensure compliance Staff: Monitoring Mitigation: Monitoring, removal, closing down	Yes,/No Yes Customers: Provide COVID Plan Staff Review Plan: Mitigation: Monitor	Yes/No Yes Customers: Encourage outdoors Staff: Ensure capacity Mitigation:	Yes/No Yes Customers: Staff: Mittigation: Meeting Provincial and PSO regs
Organized Team Sports		Yes/No Customers: Staff: Mitigation:	Yes/No Customers: Staff: Mitigation:	Yes/No Customers: Staff: Mitigation:	Yes/No Customers: Staff: About COVID, host policies and their own organizations policies Mitigation:	Yes/No Customers: n Staff: Mitigation:	Yes/No Customers: Staff: Mitigation:	Yes/No Customers: Staff: Mitigation:	Yes/No Customers: Sraff: Mittigation:	Yes/No Customers: Staff: Mittigation:	Yes/No Customers: Staff: Minigation:	Yes/No Customers: Staff: Minigation:	Yes/No Customers: Staff: Minigation:
Events		Yes/No Customers: Staff: Mitigation:	Yes/No Customers: Staff: Mitigation:	Yes/No Customers: Staff: Mitigation:	Yes/No Customers: Staff: Mitigation:	Yes/No Customers: Staff: Mitigation:	Yes/No Customers: Staff: Mitigation:	Yes/No Customers: Staff: Mitigation:	Yes/No Customers: Staff: Mittigation:	Yes/No Customers: Staff: Mitigation:	fee/No Customers: Staff: Mitigation:	fee/No Customers: Staff: Mitigation:	Yes/No Customers: Staff: Mitigation:
Off Leash Park		Yes/No Customers: Staff: Mitigation:	Tes/No Customers: Staff: Mitigation:	Tes/No Customers: Staff: Mitigation:	Tes/No Customers: Staff: Mitigation:	Yes/No Customers: Staff: Mitigation:	Yes/No Customers: Staff: Mitigation:	Yes/No Customers: Staff: Mitigation:	Yes(No Customers: Staff: Mittigation:	res/No Customers: Staff: Mitigation:	res/No Customers: Staff: Mitigation:	rec/Nomers: Customers: Staff: Mitigation:	Yes/No Customers: Staff: Mitigation:
Playgrounds and outdoor gym equipment	Consider following recommendations by the Canadian Playground Safety Association (CPSI)	Yes/No Customers: Staff: Mitigation:	res/No Customers: Staff: Mitigation:	res/No Customers: Staff: Mitigation:	res/No Customers: Staff: Mitigation:	Yes/No Customers: Staff: Mitigation:	Yes/No Customers: Staff: Mitigation:	Yes/No Customers: Staff: Mitigation:	Yes/No Customers: Staff: Mitigation:	Yes/No Customers: Staff: Mitigation:	res/No Customers: Staff: Mitigation:	fes/No Customers: Staff: Mitigation:	res/No Customers: Staff: Mitigation:
Spray Park	Lifesaving has suggested: Operate water parks only white there is no ongoing community spread of COVID-19 in your region in accordance with provincial/territorial health authority recommendations.	res/No Customers: Sauft: Meigation:	Nes, file Curtomers: Staff: Afrigation:	Nes, file Curtomers: Staff: Afrigation:	Nes, file Curtomers: Staff: Afrigation:	Yes/No Customers: Staff: Mitigation:	Yes/No Customers: Staff: Mitigation:	Yea/No Customers: Saff: Mitigation:	Yes/No Customers: Staff: Mitigation:	Yes/No Customers: Staff: Miligation:	Yes/No Customers: Staff: Mitigation:	Yes/No Customers: Staff: Mitigation:	Yes/No Customers: Staff: Mitigation:
Picnic Shelters		Yes/No Yes Customers: will be required Staff: will be required Mitigation: Signage, regulations or closure	Yes/No Yes Customers: Limit size of group Staff: Monitor Mitigation: Signage, markers if required	Yes/No No Customers: Personal choice Staff: n/a Mittigation:	Yes/No No Customers: n/a Staff: Provide COVID plan Mitigation: Update plan as required	Yes/No Possible Customers: n/a Staff: High frequency, hard surface touch points Mitigation: Schedule	Yes/No Yes Customers: Encourage Staff: Monitor Mitigation: Provide nearby hand washing or hand sanitizing stations. Signage	Yes/No Yes Customers: Encouragement and reminders Staff: Monitor Mitigation: Update as required	Yes/No Yes Customers: Avoid park and stay home Staff: Send home Militigation: Signage	Yes/No Yes Customers: Inform Staff: Provide COVID plan Mitigation: Signage and update as required	Yes/No Yes Customers: Inform Staff: Provide COVID plan Mitigation: Signage and update as required	Yes/No Yes Customers: Inform Staff: Provide COVID plan Mitigation: Signage and update as required	fex/No Customers: Staff: Mitigation:

APPENDIX 3 – SECTION 6

Non-Common Approaches

This Appendix supports Section 6 of the Recreation and Parks Sector Guideline for Restarting Operations

Considerations for situations requiring non-common approaches (irregularities) can be evaluated based on the Province's Five Principles concept (referred to in section 3):

NON-COMMON SITUATIONS	Suggested Resolutions
Local Health Considerations	Must follow regional health authority restriction that may differ from the other regional health authorities
	The availability of health care services is different in rural areas.
	A community may choose to continue more restrictive measures. This should be decided by the local government.
Providing hand hygiene options is not always possible in outdoor venues	Communicate to users through on-site signage and community websites the importance of hand hygiene, remind everyone to wash their hands before and after being in public outdoor settings, and to bring their own hand sanitizer
Swimming in a chlorinated pool	Communicate to the public that "There is no evidence that the virus that causes COVID-19 can be spread to people through the water in pools, hot tubs, spas, or water play areas. Proper operation and maintenance (including disinfection with chlorine and bromine) of these facilities should inactivate the virus in the water." BCCDC
	Communicate that all other physical distancing requirements remain.
	Could consider not providing public swimming and only structured programs such as swimming laps (s per guidance from Vancouver Coastal Health).
	Refer to Lifesaving Society COVID-19 guidelines of May 19, 2020
Swimming in fresh water	Communicate that ocean and fresh water recreational activity is low risk for infection of COVID-19 by
	Communicate that all other physical distancing requirements remain.
Aquatics	Lifeguards must have PPE supplies available, and must follow the Lifesaving Society COVID-19 guidelines
Spitting	Some team sports have a culture of spitting (e.g. baseball); work with leagues in your community to come to terms with the new normal (no spitting). Reconsider what is being sold at the concession (discontinue sunflower seeds).

PROGRAMMING	Suggested Resolutions
Active play / sports and physical distancing	Increase physical spacing to prevent inadvertent contact (running, basketball, cycling, lacrosse, trail users may all need to widen the gap). Follow best practices from viaSport and PSO's
Instructor / staff safety	While reception staff can be located behind plexiglass shields, most instructors cannot. Use larger spaces and reduce participant numbers, mark off the floor and create a safe zone/ no-go zone for instructional staff.
Indoor events, programs and activities	Move outdoors when possible and limit participation to enable physical distancing.
Spectators/Parents	If there is space for spectators/parents, communicate strict physical distancing requirements. If space does not allow for strict physical distancing do not allow spectators/parents. Communicate drop off and pickup procedures for participants

OUTDOOR RECREATION	Suggested Resolutions		
Casual play, pick-up leagues, etc.	Post the facility COVID-19 rules.		
Picnic areas: gazebos, picnic shelters, bandstands, picnic tables	Where physical distancing may be challenging, remind patrons through signage of their personal responsibility to maintain a two metre distance from others.		
	Consider removing or closing tables to meet physical distancing requirements.		
	Post signage that tables are not to be moved or relocated in the park.		
Sports organizations	Require all sports follow their PSO guidelines for COVID. If there is no corresponding PSO, organizations are to refer to viaSport guidelines for best practices.		
Sports Courts, Lacrosse, Tennis, etc.	Communicate that participants:		
	Use their own equipment, do not share equipment		
	 Only be less than two metres physical distance with members of the same household 		
	 Physically distance two metres with people not in your house- hold 		
	Do not share water bottles		
	Limit participants playing at one time		
	 Consider limiting the amount of playing time at high traffic locations 		
	Consider directions to create a queue		

OUTDOOR RECREATION	Suggested Resolutions		
Benches, bleachers, dugouts	These are generally fixed in place. Consider: If physically distancing is possible, marking places to sit and directional markings to access If physical distancing is not possible, close off the area Communicate with signage the need to physical distance		
Golf Courses	Seek direction from the Allied Golf Association COVID-19 Protection Best Practices. Consider only allowing on-line bookings Close locations and spaces where physical distancing rules cannot be met Provision of food will be determined by each municipality.		
Water fountains and water bottle filling stations	 Public drinking water is safe to drink, however the surfaces around the fountain including the spout, button/leaver and nozzles could pose a risk for the transmission of COVID-19 and other germs. Find a way to communicate: Don't place your mouth on the spout of the fountain or allow your water bottle to come into contact with the nozzle when refilling. Test the water flow and let the water flow for 10 seconds to allow for fresh, clean water to come through prior to drinking. If the fountain requires you to push a button or lever, clean the surface before and after, or use your elbow. Clean your hands afterwards with an alcohol-based rub or wash them with soap and water. Consider more frequent cleaning of drinking water fountains. Consider leaving fountains closed if additional cleaning cannot be provided 		
Campgrounds	Complete a risk assessment for the campground Follow COVID-19 Guidance to the Hotel Sector Refer to BC Parks Response to COVID-19		

OPERATIONAL ISSUES	Suggested Resolutions
First aid for patrons in your facility	Follow protocols provided by governing bodies such as Red Cross and Lifesaving Society for COVID-19 protocols, and follow hygiene and distancing as guided by occupational first aid attendants in your workplace.
Food Services	Follow British Columbia Restaurant and Foodservices Association Blueprint
Contractor Considerations	Provide contractors with the municipal WorkSafe exposure mitigation plans
	Ensure the contractor has a WorkSafeBC exposure mitigation plan
	Have a site safety meeting to plan the work according to WorkSafe-BC plans
Cash Handling	Follow the organization's safe work procedure for exposure mitigation.
	While there will be varying exposure control plans, ensure that your employees are well-trained in your organization's control plans. Where possible, provide online payment options or tap.
Indoor Touch Points	Evaluate, create a list and an exposure control plan for all frequent touch points
	Include vending machines, key pads, bank machines, shared computers and other office equipment, POS locations, as well as the common switches, door handles, pay phone or public access phones, elevator buttons, indoor furnishings, etc.
	Consider propping open doors or installing motion sensor to reduce need to touch door handles, etc., while not contravening existing fire safety rules.

APPENDIX 4 – SECTION 8 EXPOSURE CONTROL PLANNING

This Appendix supports Section 8 of the Recreation and Parks Sector Guideline for Restarting Operations

The checklist is was designed for considerations regarding user groups, but is equally applicable to local government considerations for programs and services.

KEY CONSIDERATIONS	USER GROUPS TO CONSIDER	LOCAL GOVERNMENT TO CONSIDERATIONS
Physical Distancing of at least 2m	Procedures outlining how participants will maintain minimum distance; establish minimum distance based on type activity; may include a site plan.	Provided: engineering and administrative controls for physical distancing.
	Procedures outlining how spectators will maintain physical distancing.	Will spectators be allowed?
	Procedures for access and egress from facility including parking lots.	Are there potential congestion areas requiring additional controls?
		Whose responsibility are those controls?
Frequent Hand Hygiene	Procedures to promote hand hygiene, including advising users to wash hands before arrival and after play, to provide personal hand sanitizer.	Provided: Infrastructure to enable hand hygiene, including details on the location of washrooms or stations.
		Will hand sanitizer be provided in addition to standard infrastructure supplies?
Cleaning and Disinfection	Users will sanitize their own equipment and do so with their own cleaning supplies.	Products and procedures for surface touch points as well as high use areas will follow BC-CDC and WorkSafeBC employee safety protocols.
		Post activity cleaning frequency policy.

KEY CONSIDERATIONS	USER GROUPS TO CONSIDER	LOCAL GOVERNMENT TO CONSIDERATIONS
Gatherings (group size determined by physical distancing requirement)	Confirmation of adherence to facility use area(s) maximum participant count for space being used.	Confirmation of facility use area(s) and maximum participant count for each space.
Participants Who Are	Process for advising participants in advance about personal health and addressing individuals exhibiting signs of illness on site.	Policy posted for advising users about personal health and addressing individuals exhibiting signs of illness on site.
Sharing of Equipment	Procedures for managing equipment needs for participants to avoid sharing of items.	When equipment is provided, post policy regarding user and municipal responsibilities for sanitization. Towels and other shared resources will not be provided.
Communication Plan	Evidence of communications to staff, vol- unteers, and participants to reinforce safety control measures.	Posting of policies and procedures for safety control measures.
Training of Staff/Vol- unteers	Evidence of training for individuals leading or supporting activities, per industry requirements (ie WorkSafeBC, etc) New coaching/instructor guidelines.	Training policies and procedures for facility staff is available upon request.
Emergency Procedures	Updated procedures for first aid, medical assistance, PPE supplies, and protocol response to cases or outbreaks.	Updated facility emergency plans – first aid, PPE, response to fire alarms (mustering), and protocol response to cases or outbreaks of COVID-19 etc,

APPENDIX 5 – SECTION 9 WorkSafeBC PROTOCOLS FOR PARKS

This Appendix supports Section 9 of the Recreation and Parks Sector Guideline for Restarting Operations

1. PREPARE YOUR WORKPLACE

- Review and coordinate roles and responsibilities with all contractors, suppliers, and staff. Employers should develop procedures to ensure contractors are aware of your health and safety program requirements, including relevant COVID-19 related protocols and are following protocols of their own.
- For locations where parks staff are working from multi-ministry or regional offices, coordination is required to ensure plans align across locations.
- Review staffing levels and adjust as needed to ensure enhanced cleaning of high-touch areas and enhanced staff presence to manage park visitors.
- Determine the maximum number of people in each area or space to maintain physical distancing requirements. See the COVID-19 Safety Plan for guidance on establishing occupancy limits.
- In welcoming visitors, send out information through regular marketing channels and social media about limitations, rules, limited facilities, and service to manage expectations during partial openings.
- Provide signage and information regarding rules and process throughout the facility including park, beach, sport court, and general outdoor areas. Consider posting signage in other majority languages or provide pictograms.
- Consider enhanced measure to maintain the physical distancing requirement:
 - Control entry and exit points for visitors and workers
 - o Manage the flow of people by implementing one-way walkways or marking off designated walking areas
- Consider creating cohorts of workers who work together and who do not interact with other cohorts. This will assist in reducing transmission throughout the workplace in the event that a staff member becomes ill.
- Ensure workers who have been away, or are new to the workplace, are oriented as necessary so that all COVID-19 related procedures are explained and understood.
- Identify situations where personal protective equipment (PPE) will be required. Clarify who will provide PPE and train workers accordingly.
- Identify a process to regularly review and/or update protocols and include workers in your review process.

2. Shared workspaces

GENERAL WORKER PROTOCOLS

- Establish and post occupancy limits for office space, lunch rooms, vehicles and other common areas. Ensure physical distancing can be maintained.
- Limit in-person meetings and other gatherings and hold any meetings in larger open spaces.
- Establish hygiene practices that address the needs of the workplace that includes the requirement to wash or sanitize hands after coming into contact with public items.
- Post cleaning procedures and worker expectations in all common spaces.
- Before entering any shared space such as vehicle or office, wash hands or use hand sanitizer.
- Clarify procedures to wipe down or disinfect shared office equipment before use.
- Maintain at least a 2 metre distance from other workers. If the physical distancing requirement cannot be maintained, hold a meeting to address solutions.
- Consider holding meetings in small groups and maintain physical distancing. Hold meetings in open spaces or outside if possible.

VEHICLES

- Employers should assess the number of workers being transported or sharing vehicles at any given time and employ measures to ensure at least 2 metres of distance between workers is maintained.
- Whenever possible, workers should travel alone in their vehicles. Employers must implement all the necessary safeguards related to working alone or in isolation to ensure the safety of these workers.
- Measures that may be taken to ensure at least 2 metres of distance include the following:
 - Have workers sit one to a seat
 - Stagger riders to allow for maximum distance
 - Adjust the number of workers per trip and the overall number of trips needed to transport workers to a worksite
 - If possible, use larger vehicles or multiple vehicles
- Track who drives which vehicles and minimize changes in teams or vehicle assignments. Consider creating consistency in crews of workers using vehicles together and performing shifts or work tasks together.
- If it is not possible to ensure 2 metres of distance between workers in a vehicle through these measures, the employer must consider other control measures, such as PPE where appropriate.
- Employers must also implement a process that allows for physical distancing when loading and unloading buses or other vehicles. Workers waiting for loading and unloading should maintain physical distancing while remaining safely away from traffic.

- Employers should have handwashing facilities or sanitizing stations available to workers as they enter and exit the vehicle.
- Employers must ensure that high contact surfaces within the vehicle are routinely cleaned and disinfected. These include seatbelts, headrests, door handles, steering wheels, and hand holds.
- Incorporate end-of-shift vehicle wipe downs, include a method for tracking end of shift cleaning and provide workers with appropriate supplies, like soap and water, hand sanitizer, and disinfectant wipes.
- Helicopter, ATV, and boat use should be limited to essential use only.

STAFF ACCOMMODATION

- Complete a risk assessment and consider new strategies for shared staff accommodation, including housing people in groups of less than six and defining teams of workers who live and work together in exclusive groups. This will help reduce the risk of transmission to larger groups.
- The BC Centre for Disease Control has issued Protecting workers at large industrial camps during the COVID-19 pandemic that provides useful information for managing shared worker accommodations.
- Provide single room occupancy or ensure spacing of beds is adequate.
- Manage location of personal gear and care items to minimize exposure.
- In remote scenarios, established guidelines to limit staff interactions with communities whenever possible.
- · Clarify and follow cleaning and disinfecting schedules.
- Establish rules for socializing locations to ensure physical distancing is maintained.
 Events must have fewer than 50 people to align with the public health officer's prohibition on mass gatherings. Hold these events outdoors whenever possible.

3. Public Interface

- Ensure any staff that are expected to manage groups of visitors are trained in protocols.
- Ensure staff have the support and strategies for dealing with visitors who may be unwilling
 or are unable to understand the approach to managing visitor volumes. This should include
 reviewing your violence risk assessment, policies and procedures, and training and reporting requirements under the Occupational Health and Safety Regulations for minimizing the
 risk of violence to workers.
- Provide signage and determine how crowd limits and spacing will be controlled, and who
 will be responsible. See the COVID-19 Safety Plan for guidance on establishing occupancy
 limits.

- Provide markers or indicators to ensure spacing:
 - Limit parking
 - Space out or limit bike valet or bike racks
 - Space out or limit the number of picnic tables, and put signage on table for the maximum number of people per table
- When working amongst members of the public, set up barriers or tape to delineate the worksite and to discourage the public from entering the area.

PARK ENTRY/RECEPTION

- Do not allow public access into offices.
- Provide physical barriers, such as glass, if the physical distancing requirement cannot be maintained.
- Try to limit the use of cash and limit the handling of credit cards and loyalty cards whenever possible, by allowing customers to scan or tap their cards and handle the card readers themselves. Encourage tap payment over pin pad use. Establish hygiene practices that address the needs of your workplace, and includes the requirement to wash or sanitize hands after handling cash.
- Provide hand sanitizer to the public and workers.
- Wipe down shared machinery between users (such as payment or ticketing machines).

CONCESSION STANDS

- Refer to guidance provided to Restaurants, cafes, and pubs.
- Ensure there is sufficient staff to manage the volume of customers and associated line ups and food pick-up areas.

INTERPRETIVE CENTRES, AMPHITHEATRES, NATURE HOUSES

Only provide these services when physical distancing measures can be maintained and provide enhanced cleaning.

SPORTS

- Employers should have COVID-19 related protocols for coaches who are workers. These protocols should include interacting with park staff and members of the public, and how to handle suspected cases of COVID-19.
- This should include clear guidance on the use of park spaces and equipment, including cleaning, disinfecting and storage of publically available sporting equipment and facilities.
- Lifeguard and other aquatic staff protocols will be available at a later date.

4. Facility Cleaning

- Work activities such as cleaning washrooms, change rooms, garbage, and recycling removal (waste management) must have protocols in place to limit risk of COVID-19 transmission. This includes training in and supervising of formal cleaning and disinfecting procedures.
- Identify, provide, and show location of cleaning products and when and how they will be used. Review and update WHMIS training and procedures.
- Provide hand sanitizing stations at all entryways for everyone to use.
- Provide physical distancing signage at washroom and change room entryways.
- Convert washrooms to individual use if possible, or limit number of people inside at any time.
- Provide and follow enhanced cleaning schedule and disinfection protocols for washrooms.

5. Visitor Management

- Develop emergency plans for crowd control and staff support in events such as:
 - Medical emergencies, including providing first aid to the public (consider vulnerable visitors)
 - Sudden over-crowding
- Coordinate emergency plans with local emergency responders and put special consideration to the remote nature of many of these worksites
- Ensure your staffing type and levels are adequate to manage aggressive or disgruntled customers. Develop compliance and enforcement procedures, including reviewing and updating working alone procedures as required.

APPENDIX 6 – SECTION 9

Return to Safe Operations Due Diligence Template

APPENDIX65, Return to Safe Operations Due Diligence Template

This Appendix supports Section 9 of the Recreation and Parks Sector Guideline for Restarting Operations



Return to Safe Operations **Due Diligence Template**

Below is information copied from the following WorkSafeBC webpage with that addition of **information completed by (insert your organization here)**

Municipalities and COVID-19 safety - from WorkSafeBC website on May 13, 2020

WorkSafeBC is working with workers, employers, and industry associations to ensure municipal worksites remain healthy and safe during the COVID-19 outbreak.

We are providing information to workers and employers through worksite inspections focusing on the controls that the employer can use to limit exposure, including maintaining distance between workers and ensuring adequate hygiene facilities. We are continuing to engage in inspection, consultation, and education activities within the sector to ensure everyone in the workplace is fulfilling their obligations.

For more information from WorkSafeBC, please see:

- Preventing exposure to COVID-19 in the workplace: a guide that employers may use to assess the risks and controls in their workplace.
- COVID-19 health and safety information: general information for all employers and workers about staying safe at work
- Frequently asked questions: answers to questions from British Columbian workers and employers on how to maintain a healthy and safe workplace

RETURNING TO SAFE OPERATION

The B.C. government has announced a phased approach for reopening B.C. businesses. We are partnering in the initiative by developing specific resources for industries as they prepare to reopen. Learn more by viewing our general guide on COVID-19 and returning to safe operation and answers to frequently asked questions.

CONTROLLING THE RISK OF COVID-19 EXPOSURE

Employers must take all necessary precautions to minimize the risk of COVID-19 transmission and illness to themselves, workers, and others at the workplace.

Employers may consider some of the following advice or best practices to reduce the risk of worker exposure to COVID-19:

Background and general information: (Examples, activation of an EOC, COVID-19 information webpage on E-link, etc).

Who should come into the workplace					
Implement a policy requiring anyone with symptoms of COVID-19 such as sore throat, fever, sneezing, or coughing to self-isolate at home for 10 days from onset of symptoms, as well as anyone advised by public health to self-isolate.	(Examples, Pandemic COVID 19 Response – Employee Leave, staff Pandemic Leave, FAQs etc.)				
Prioritize the work that needs to occur at the workplace for you to offer your services.	(Example, a list of essential and critical services)				

Physical distancing and other preventative measures	
Stagger start times for workers to prevent crowding at locations.	(Examples, staggered start times, how they report to work – either going to the yard or site, etc.)
Eliminate in-person team meetings or modify them to incorporate technology such as conference calling and online meetings.	(Examples, conference calling options, in-person meetings taking place in large or open areas with sufficient physical distancing, some staff working from home, etc.)
Modify work processes and practices to encourage physical distancing between them and customers, clients, and other workers.	(Examples, closing all municipal facilities to the public, service by appointment only, etc.).
Provide instructions to workers on methods for maintaining physical distance from customers, clients, and other workers, such as not greeting others by shaking hands, or removing or modifying proof of delivery signature requirements and money collection requirements.	(Examples, safety talks, posters, procedures, etc.)

Cleaning and hygiene	
Ensure workers are provided with appropriate supplies, such as soap and water, hand sanitizer, disinfectant wipes, nitrile gloves and garbage bags, and sufficient washing facilities.	(Examples, critical supplies identified and inventories created, etc.)
Remind staff of effective personal hygiene practices. Add signage about best practices for personal hygiene for customers who may interact with your workers.	(Examples, Special Advisory, posters, signage, etc.)
Remove shared items where cross-contamination is possible (e.g., shared tools, coffee and water stations and snack bins).	(Example, using disposable products, etc.)
Enhance cleaning and disinfecting practices in high contact areas like door and cabinet handles, keyboards, light switches, steering wheels, and communications devices.	(Examples, Cleaning risk assessments, cleaning schedules, etc.)
Incorporate end-of-shift wipe downs for all shared spaces.	(Example, establish a system to identify computer workstations that have been cleaned and disinfected, etc.)

Documentation and training	
Train your staff on changes you've made to work policies, practices, and procedures due to the COVID-19 pandemic and keep records of that training.	(Example, establish corporate system.)
Ensure that workers can raise safety concerns. This may be through your joint health and safety committee.	Examples, ensure that staff have a plan to address COVID-19 concerns, set up a communication link etc.)

Worker transportation	
Whenever possible, workers should travel alone in their vehicles in order to practice physical distancing. If that is the case, employers must implement all of the necessary safeguards related to working alone or in isolation, to ensure the safety of these workers.	(Examples, Changes to fleet use establishing one person per vehicle. assessing risk, need and benefits of installing non-rigid impervious barriers, etc.)
Measures that may be taken to ensure appropriate distance include having workers sit one to a seat, with riders staggered to allow maximum distance between them; adjusting the number of workers transported per trip; and increasing the total number of trips needed to transport workers to a worksite. These measures may mean using larger vehicles to ensure maximum spacing or using multiple vehicles.	,
If it is not possible to ensure 2 metres of distance between workers in a vehicle through these measures, the employer must consider other control measures, such as PPE where appropriate.	
Employers must also implement a process that allows for physical distancing when loading and unloading vehicles. Workers waiting for loading/unloading should maintain physical distancing while remaining safely away from traffic.	(Example, social distancing plan for unloading/loading vehicles, etc.)
Employers should have hand washing facilities or sanitizing stations available to workers as they enter and exit the vehicle.	(Example, Alcohol based hand sanitizer be available, etc.)
Employers must ensure that high contact surfaces within the vehicle are routinely cleaned. These include seatbelts, headrests, door handles, steering wheels, and hand holds.	(Examples, Risk assessment for cleaning vehicles, etc.)

Resolving concerns about unsafe work

Workers have the right to refuse work if they believe it presents an undue hazard.

An undue hazard is an "unwarranted, inappropriate, excessive, or disproportionate" hazard. For COVID-19, an "undue hazard" would be one where a worker's job role places them at increased risk of exposure and adequate controls are not in place to protect them from that exposure.

If the matter is not resolved, the worker and the supervisor or employer must <u>contact WorkSafeBC</u>. Once that occurs, a prevention officer will consult with workplace parties to determine whether there is an undue hazard and issue orders if necessary.

For more information, see Occupational Health and Safety Guideline G3.12.